

525 Golden Gate Avenue, 13th Floor San Francisco, CA 94102 T 415.554.3155 F 415.554.3161

TTY 415.554.3488

DATE: August 28, 2023

TO: Commissioner Newsha Ajami, President

Commissioner Sophie Maxwell, Vice President

Commissioner Tim Paulson Commissioner Anthony Rivera Commissioner Kate Stacy

FROM: Dennis J. Herrera, General Manager

RE: Water Enterprise Capital Improvement Program

Quarterly Report (4th Quarter / FY 2022-2023)

Enclosed please find the Water Enterprise Capital Improvement Program (WECIP) Quarterly Report for the 4th Quarter (Q4) of Fiscal Year (FY) 2022-2023. The primary intent of the report is to provide the Commission, stakeholders, and the public with a status summary of the Water Enterprise Capital Improvement Program based on data for the period of April 1, 2023 to June 30, 2023.

Attachment

London N. Breed

Wayor

Newsha K. Ajami President

Sophie Maxwell

Vice President

Tim Paulson Commissioner

00111111100101101

Anthony Rivera Commissioner

Kate H. Stacv

Commissioner

Dennis J. Herrera

General Manager









QUARTERLY REPORT

Water Enterprise Capital Improvement Program
Q4 FY 2022 | 2023
April 2023 — June 2023

Published: August 28, 2023



EXECUTIVE SUMMARY

This quarterly report provides a summary update on both Regional and Local Water Enterprise CIP projects. The primary intent of the report is to provide the Commission, stakeholders, and the public with a status summary of the Water Enterprise Capital Improvement Program based on data for the period of April 1, 2023 to June 30, 2023.

This quarterly report incorporates all the changes made to the Regional Water Enterprise CIP projects and the Local Water Enterprise CIP projects according to the 10-Year Water Enterprise Capital Plan for FY2022-23 to FY2031-32, presented to and approved by this Commission on February 8, 2022.

The 2022 approved Regional Water Enterprise CIP (2022 Regional WECIP) has twenty-five (25) projects, only one of which is not yet initiated – Merced Manor Reservoir Facilities Repairs.

The 2022 approved Local Water Enterprise CIP (2022 Local WECIP) has eleven (11) projects, all of which are in progress.

Program Current Status:

Overall steady progress continued on the ongoing Water Enterprise CIP projects. As of the end of the reporting period, the Regional Water Enterprise CIP includes 25 projects in various phases as follows: one (1) project not initiated; nineteen (19) projects in planning, design, and bid and award; three (3) projects in construction; and two (2) projects in closeout. During the quarter, two projects moved from Design phase to Bid and Award phase.

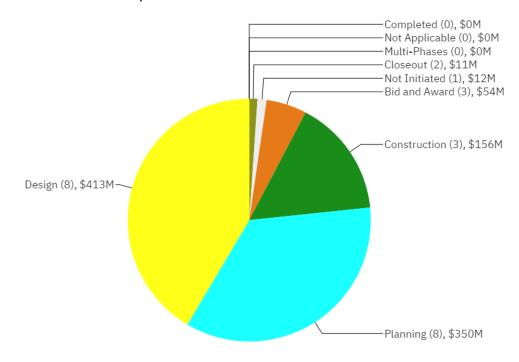


Figure A Total Current Approved Budget for Regional Projects Active in Each Phase

As of the end of the reporting period, the Local Water Enterprise CIP includes 11 projects in various phases as follows: three (3) projects in multiple phases, five (5) projects in planning and design, two (2) projects in construction, and one (1) project in closeout.

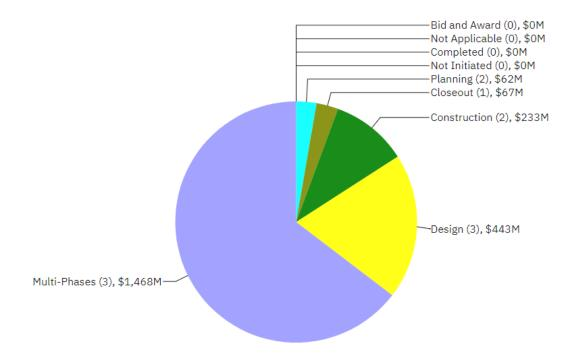


Figure B Total Current Approved Budget for Local Projects Active in Each Phase

The following Tables provide a high-level summary of the cost and schedule status for the Regional and Local programs.

Table A. Program Cost Summary

Programs	Expenditures To Date (\$ Million) (A)	Current Approved Budget (\$ Million) (B)	Q4/FY22-23 Forecast Costs (\$ Million) (C)	Cost Variance (\$ Million) (D = B - C)	Variance Over Reporting Period* (\$ Million) (E)
Regional Program	\$190.84	\$995.12	\$1,117.44	(\$122.32)	(\$5.84)
Local Program	\$878.32	\$2,271.39	\$1,973.42	\$297.97	-
Programs Total	\$1,069.16	\$3,266.51	\$3,090.86	\$175.66	(\$5.84)

^{*} Negative number reflects cost increases since last quarter, and positive number reflects cost reduction since last quarter.

The total Current Approved Budget (including Regional and Local Programs) and Current Forecast Cost at completion are \$3,266.5 million and \$3,090.9 million, respectively. The Current Approved Budget and Forecast Cost at completion for only the Regional Water Program (including construction contingency) are \$995.1 million and \$1,117.4 million, respectively. The Current Approved Budget and Forecasted Cost at completion for only the Local Water Program (including construction contingency) are \$2,271.4 million and \$1,973.4 million, respectively.

Current Current Current Schedule Approved Approved Forecast Variance Programs Project Start Actual Start Completion Completion (Months) 01/01/09 06/29/35 Water Regional 01/01/09 06/29/35 Water Local 03/03/03 03/03/03 06/30/32 06/30/33 12 (Late) Overall Water 03/03/03 03/03/03 06/29/35 06/29/35 Enterprise CIP

Table B. Current Approved vs. Current Forecast Schedule Dates

The Regional program is forecasted to complete by the approved completion date, whereas the Local program is forecasted to complete 12 months after the approved completion date; this is due to the extension of one or more ongoing Local projects by one year during the 10-Year CIP budget cycle.

Program Key Updates:

The key updates for the Regional Water Enterprise Capital Improvement Program include:

- For the Sunol Valley Water Treatment Plant Ozone project, stakeholder comments were incorporated into the 100% design package. A notice of upcoming advertisement was posted to SFPUC's bidding site, and staff worked on an advertisement for inclusion in the July issue of Engineering News Record journal.
- For the Sunol Valley Water Treatment Plant Short Term Improvements project, the 95% design package was issued; stakeholder comments will be incorporated into the 100% design.
- For HTWTP Filter Underdrain Replacement project, construction continued under Contract WD-2887, Harry Tracy Water Treatment Plant Filters No. 1 to 6 Underdrain Replacement; construction is approximately 60% complete. New stainless-steel underdrains and filter media were installed within Filters 2, 4, and 6. Demolition of the existing plastic underdrains and removal of the filter media in Filters 1, 3, and 5 were completed.
- For the Crystal Springs Pipeline No. 2 Reach 5 Lining Replacement project, a Notice to Proceed was issued for consultant design support services, and detailed design for the relining work and valve pre-purchase began. Outreach continued to property owners and agencies in locations where construction will be occurring.
- For As-Needed Pipeline Repairs and for the Bay Division Pipeline Nos. 1-4 Lining Repair projects (which will be constructed together), Health and Safety completed review of the draft

technical memorandum that summarizes the locations of new valves and proposed safe entry measures and will be the basis for an addendum to the Conceptual Engineering Report (CER).

- For Bay Division Pipeline No. 4 Pre-Stressed Concrete Cylinder Pipe (PCCP) Repair project, six segments, approximately 650 feet in total, were identified in the draft needs assessment report (NAR) as being high priority for repair out of the 1.3 miles of Bay Division PCCP evaluated. The conceptual engineering report was initiated for repair of these segments.
- For San Antonio Pump Station MCC Upgrades project, the bid package was issued for advertisement on June 29th, with Bid Opening planned for August 3rd.
- For the Turner Dam and Reservoir Improvements project, the project team completed geologic mapping of the left abutment hillside and evaluated the emergency drawdown capacity and structural stability of the outlet works.
- For the Pilarcitos Dam Improvements project, the scoring panel completed scoring of the five alternatives offered in the draft needs assessment report.
- For the San Andreas Dam Facility Improvements project, the project team shortlisted five out of the nine project alternatives for further analysis and evaluation.
- For the Southern Skyline Blvd Ridge Trail Extension project, the construction contract was advertised for bids on June 9.
- For the SA-1 Service Road/Ingoing Road project, 100% design and cost estimate were prepared, including modifications recommended during the third quarter to incorporate deeper soldier piles for improved slope stability. The project's forecasted cost increased by \$5.84M for a total project variance of \$5.24M. This project is anticipated to be advertised for construction in August 2023, with award pending environmental clearance by December.
- For the Alameda Creek Watershed Center under the Sunol Long Term Improvements project, negotiation on the substantial completion date, remaining construction items and deficiency list work continued. The public artwork was completed.
- For Millbrae Yard Laboratory and Shop Improvements project, the proposed revision to the space planning scheme with corresponding high level cost estimate was completed and is currently being reviewed.

The key updates for the Local Water Enterprise Capital Improvement Program include:

- For the Local Water Conveyance/Distribution System, the actual mileage placed in service for the main replacement program in FY23 was 9 miles. Projects under construction included main replacements in the City streets of 19th Avenue, Vicente Street, Prospect Avenue, L-Taraval Segment B, and Diamond Street. The Notice to Proceed for the Hampshire Street construction contract was issued.
- For the College Hill Reservoir Outlet project, the contractor completed work primarily associated with the valve control vault, including structural backfill and installation of the 24inch and 36-inch diameter pipeline through-wall connections at the vault.
- For the New City Distribution Division (CDD) Headquarters project, the Notice of Award and the Notice to Proceed for the design development contract for PRO.0264 were issued. The Design Development phase is underway.

TABLE OF CONTENTS

I. REGIONAL CAPITAL IMPROVEMENT PROGRAM

- 1. Capital Improvement Program Description
- 2. Capital Improvement Program Status
- 3. Capital Improvement Program Cost Summary
- 4. Capital Improvement Program Schedule Summary
- 5. Budget and Schedule Trend Summary
- 6. Project Performance Summary
- 7. Project Status Report
- 8. On-Going Construction
- 9. Projects in Closeout
- Completed Projects

II. LOCAL CAPITAL IMPROVEMENT PROGRAM

- 1. Capital Improvement Program Description
- 2. Capital Improvement Program Status
- 3. Capital Improvement Program Cost Summary
- 4. Capital Improvement Program Schedule Summary
- 5. Budget and Schedule Trend Summary
- 6. Project Performance Summary
- 7. Project Status Report
- 8. On-Going Construction
- 9. Projects in Closeout
- 10. Completed Projects

APPENDICES

- A. Project Descriptions
- B. Project Level Approved Schedule
- C. List of Acronyms



I. Regional Capital Improvement Program



1. CAPITAL IMPROVEMENT PROGRAM DESCRIPTION

The San Francisco Public Utilities Commission (SFPUC) Water Enterprise manages a complex water supply system stretching from the Sierra Nevada to San Francisco and featuring a series of reservoirs, tunnels, pipelines, and treatment systems. Two unique features of this system stand out: the drinking water provided is among the highest quality in the world, and water deliveries are made to most customers without the use of power, by gravity flow, while generating power at the same time.

The SFPUC is the third largest municipal utility in California, serving 2.7 million residential, commercial, and industrial customers in the Bay Area. Approximately one-third of the delivered water goes to retail customers in San Francisco, while wholesale deliveries to 26 suburban agencies in Alameda, Santa Clara, and San Mateo counties comprise the other two-thirds.

The Regional Water System consists of water storage and treatment facilities; water transmission infrastructure; buildings and structures for facilities and employees; communications systems; and watersheds and Rights-of- Way (ROW) lands in San Mateo, Santa Clara, and Alameda Counties as well as western San Joaquin County. The Regional Water System also includes numerous assets in San Francisco that are operated in conjunction with the regional system. The Regional Water System Capital Improvement Program (Regional Water CIP) part of the SFPUC's Ten Year Capital Improvement Program (10-Year CIP), is a 10-year proposed appropriations plan including planned projects to physically improve the assets within the Regional Water System. The 10-Year CIP is updated every two years (with minor modifications in the off years) and integrated with the SFPUC's Financial Plan and rate-setting.

Biannual updates to the Regional Water CIP also account for post-Water System Improvement Program (post-WSIP) conditions, including deferred projects not in WSIP and new projects needed to continue meeting level of service goals and to maintain facilities in a state of good repair.

The capital planning process is used to inform the Regional Water CIP with updates to master plans, asset condition assessment, and review of levels of service. There are six (6) groupings of projects in the Regional Water CIP. The categories are:

- Water Treatment
- Water Transmission
- Water Supply and Storage
- · Watershed and Lands Management
- Communications and Monitoring
- Buildings and Grounds

A project is formally initiated (Project Initiation) when the planning process begins, a project manager is assigned, and the project's initial Approved Budget consistent with the most recently adopted Regional Water CIP is established.

Projects move from the planning, design, and environmental review phase to contract-award and construction phase when Project Approval occurs through an action by the Commission, usually at the same time CEQA findings are adopted. The Commission may also make decisions about a project's scope, budget, or schedule during annual or bi-annual review and approval of the Regional Water CIP.

While a project is active, additional budget modifications outside of the annual or bi-annual CIP process require approval of the Assistant General Manager (AGM) for the Water Enterprise. When and if these budget modifications occur, the modified budget becomes the new Approved Project Budget.

Outside of formal budget adjustments, the project manager regularly estimates and records the anticipated final project cost and schedule as the Forecasted Cost and Forecasted Schedule. Minor modifications to scope or schedule must be approved by increasing levels of management, with major modifications requiring approval by the Program Director and AGMs of Infrastructure and Water Enterprise. Most scope, schedule, and budget changes must be pre-approved by the Change Control Board which consists of managers within the Water Enterprise and Infrastructure Division. Final Project Closeout must be approved by the AGMs for Infrastructure and Water Enterprise.

Changes to the approved baseline program, including any changes to continuing projects' scopes, schedules, and budgets, are proposed as part of the biannually updated 10- year CIP to be approved by the SFPUC Commission. The proposed revisions to the program become the new baseline for new and continuing projects' scopes, schedules, and budgets in the beginning of the new fiscal year following SFPUC Commission approval.

2. CAPITAL IMPROVEMENT PROGRAM STATUS

This Quarterly Report presents the progress made on Regional Water projects between April 1, 2023 and June 30, 2023. This document serves as the fourth (4th) Quarterly Report in Fiscal Year 2022-2023 (FY23) published for the Water Enterprise Capital Improvement Program.

This quarterly report incorporates all the changes made to the Regional Water Enterprise CIP projects and the Local Water Enterprise CIP projects in the Water Enterprise Capital Improvement Program according to the 10-Year Capital Plan for FY2022-23 to FY2031-32, presented to and adopted by the Commission on February 8, 2022, under Resolution No. 22-0031. The 10-Year Capital Plan for FY2022-23 to FY2031-32 serves as the new baseline for project scopes, schedules, and budgets starting as of the first quarter (Q1) of FY2022-23. The 2022 Approved Water Enterprise CIP is a subset of the Regional and Local Water Enterprise 10-year CIP for FY2023-2032 and includes individual projects over \$5 million that were then currently active or intended to be active by June 30, 2022 at the time proposed to the Commission on February 8, 2022.

The 2022 Approved Regional Water Enterprise CIP (2022 Regional WECIP) has twenty-five (25) projects. The only Regional project not yet initiated and therefore not reported on herein is Merced Manor Reservoir Facilities Repairs; a project description is included in Appendix A.

Figure 2.1 shows the total Current Approved Budget for the 25 Regional projects in each phase of the program as of June 30, 2023. The number of projects currently active in each phase is shown in parentheses.

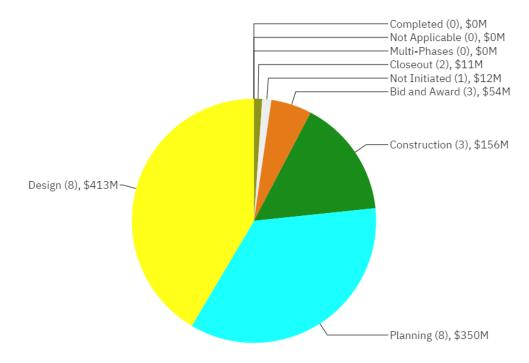


Figure 2.1 Total Current Approved Budget for Regional Projects Active in Each Phase

Figure 2.2 shows the number of Regional projects in the following stages as of June 30, 2023: Preconstruction, Construction, and Post-construction.

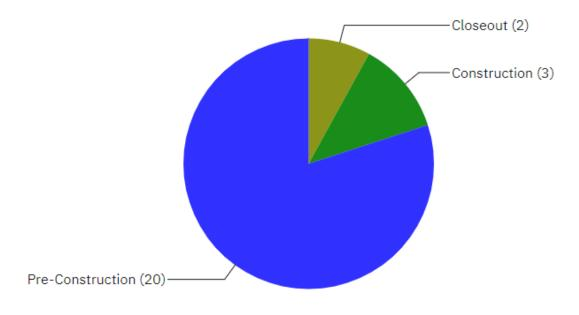


Figure 2.2 Number of Regional Projects in Pre-construction, Construction, and Post-construction

Figure 2.3 summarizes the environmental review status of the 25 Regional projects as of June 30, 2023.

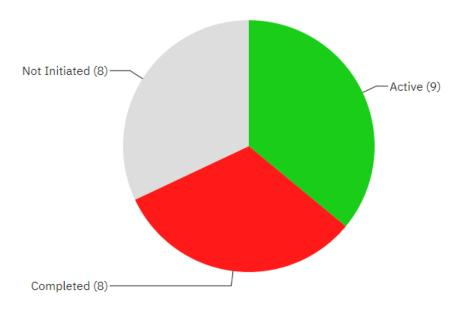


Figure 2.3 Regional Program Environmental Review

3. CAPITAL IMPROVEMENT PROGRAM COST SUMMARY

Table 3 provides an overall program-level cost summary of the Regional Water Program. It shows by categories of projects the Expenditures to Date, Current Approved Budgets, Q4/FY22-23 Forecast Costs, Cost Variance between the Current Approved Budgets and Forecast Costs, and Variance Over Reporting Period (difference between cost forecasts reported in Q3/FY22-23 and in Q4/FY22-23).

The total Current Approved Budget (including Regional and Local Programs) and Current Forecast Cost at completion are \$3,266.5 million, and \$3,090.9 million, respectively. The Current Approved Budget and Forecast Cost at completion for only the Regional Water Program (including construction contingency) are \$995.1 million and \$1,117.4 million, respectively.

The project budgets and schedules, including for new projects, that were included in the 10-Year CIP budget proposal that was presented to, and approved by, the Commission on February 8, 2022 became fully approved in Q1FY22-23 through Board of Supervisors action. Any variances from the budgets and schedules approved on February 8, 2022 are reported herein.

During the quarter, there was one new cost variance reported for the Regional program. Of the overall 2022 Regional WECIP negative Cost Variance of \$122.32M in Table 3, \$116.48M in variances was reported in previous quarters. Variances can be attributed to the following projects; the reasons for the project variances are reported in Section 7:

New variance during the fourth quarter:

 10030771 SA-1 Service Road/Ingoing Road forecasted cost increased by \$5.84M for a total project variance of \$5.24M. Variances reported in previous quarters:

- 10033123 SVWTP Ozone forecasted cost increased by \$21.16M.
- 10015064 SVWTP Short Term Improvements forecasted cost increased by \$5.84M.
- 10037628 SVWTP Polymer Feed Facility forecasted cost decreased by \$3.43M.
- 10038328 SVWTP Long Term Improvements forecasted cost increased by \$19.10M.
- 10015108 Sneath Lane Gate/North San Andreas forecasted cost increased by \$5.70M.
- 10015113 Southern Skyline Blvd Ridge Trail Extension forecasted cost increased by \$1.68M.
- 10030771 SA-1 Service Road/Ingoing Road forecasted cost decreased by \$0.61M.
- 10034526 Millbrae Warehouse Settlement & Admin. Bldg. HVAC forecasted cost decreased by \$8.93M.
- 10015124 Sunol Long Term Improvements forecasted cost increased by \$9.58M.
- 10015128 Millbrae Yard Laboratory and Shop Improvements forecasted cost increased by \$67.97M.
- 10033555 Rollins Road Building Renovations (CUW27703) forecasted cost decreased by \$1.59M.

Table 3 Program Cost Summary

Programs	Expenditures To Date (\$ Million) (A)	Current Approved Budget (\$ Million) (B)	Q4/FY22-23 Forecast Costs (\$ Million) (C)	Cost Variance (\$ Million) (D = B - C)	Variance Over Reporting Period* (\$ Million) (E)
Regional Water Program	\$190.84	\$995.12	\$1,117.44	(\$122.32)	-
Water Treatment	\$33.14	\$335.38	\$378.06	(\$42.68)	-
Water Transmission	\$17.81	\$228.78	\$228.78	-	-
Water Supply & Storage	\$12.17	\$81.86	\$81.86	-	-
Watershed & Lands Management	\$13.49	\$53.34	\$65.96	(\$12.61)	(\$5.84)
Buildings and Grounds	\$114.23	\$295.75	\$362.78	(\$67.03)	-
Local Water Program	\$878.32	\$2,271.39	\$1,973.42	\$297.97	-
PROGRAMS TOTAL	\$1,069.16	\$3,266.51	\$3,090.86	\$175.66	(\$5.84)

^{*} Negative number reflects cost increases since last quarter; positive number reflects cost reduction since last quarter

Please refer to the section of II.3 of this report for more details about the reported cost variance for the Local Water Program

4. CAPITAL IMPROVEMENT PROGRAM SCHEDULE SUMMARY

Figure 4 compares the Current Approved Schedule completion date and the Current Forecast Schedule completion date for the Regional Water CIP. As shown in Table 4, the 2022 Approved and Current Forecast Schedule completion for the overall Water Enterprise CIP (including Regional and Local Programs) are each in June 2035. The 2022 Approved and Current Forecast Schedule completion for the Regional Water CIP alone are also each in June 2035.

Figure 4. Regional Program Schedule Summary

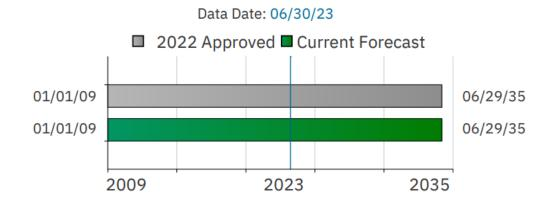


Table 4. Approved vs. Current Forecast Schedule Dates

Programs	Current Approved Project Start	Actual Start*	Current Approved Completion	Current Forecast Completion	Schedule Variance (Months)
Water Regional	01/01/09	01/01/09 A	06/29/35	06/29/35	-
Water Local	03/03/03	03/03/03 A	06/30/32	06/30/33	12 (Late)
Overall Water Enterprise CIP	03/03/03	03/03/03 A	06/29/35	06/29/35	

^{* &}quot;A" represents the actual date.

Please refer to the section of II.4 of this report for more details about the reported schedule variance for the Local Water Program.

5. BUDGET AND SCHEDULE TREND SUMMARY

Table 5, titled Budget and Schedule Trend Summary contains all approved Regional Water projects that are active and in any of the planning, design, bid and award, or construction phases of the project. The table excludes any projects that are either not-initiated, on-hold, in closeout, or completed.

During the reporting period, the following Regional projects achieved major project milestones:

- San Antonio Pump Station MCC Upgrades project was advertised for construction contract bids.
- SA-1 Service Road/Ingoing Road project achieved 100% design and moved to Bid and Award phase.
- Southern Skyline Blvd Ridge Trail Extension project was advertised for construction contract bids.

Table 5. Budget and Schedule Trend Summary

													All Costs are s	nown in millior
		lecent CIP red Budget	Project	Initiation	С	ER	35% D	esign	95% D	esign	Awarded Co	onstruction ¹	Current	Status
Project Name	Approved Budget	Approved Completion	Forecast Cost	Forecast Completion	Forecast Cost	Forecast Completion								
	а	b	С	d	е	f	g	h	i	j	k	I	m	n
WECIP - Regional														
Water Treatment														
10033123 SVWTP	FY	23-32	06/2	27/17	01/	18/22	05/1	0/22	02/2	8/23	12/19	9/23	Q4-FY	22-23
Ozone	\$192.8	06/30/28	\$115	09/09/24	\$192.8	06/30/28	\$192.8	06/30/28	\$192.8	06/30/28	TBD	TBD	\$214.0	11/21/28
10015064 SVWTP	FY	23-32	03/0	03/14	07/2	29/22	03/2	4/23	10/0	2/23	03/12	2/24	Q4-FY	22-23
Short Term Improvements	\$60.0	05/17/27	\$7.1	10/01/18	\$60.0	05/17/27	\$60.0	05/17/27	TBD	TBD	TBD	TBD	\$65.9	12/29/27
10037628 SVWTP Polymer Feed	FY	23-32	07/1	6/16 ²	06/3	30/19 ²	08/17	7/20 ²	05/2	1/24	11/1:	2/24	Q4-FY	22-23
Facility	\$19.1	08/01/25	\$9.4	06/17/20	\$10.2	02/15/23	\$10.2	02/15/23	TBD	TBD	TBD	TBD	\$15.6	07/09/27
10037349 HTWTP	FY	23-32	11/0	02/20	06/2	29/21	10/2	2/21	01/1-	4/22	09/02	2/22	Q4-FY	22-23
Filter Underdrain Replacement	\$14.4	06/28/24	\$14.4	06/28/24	\$14.4	06/28/24	\$14.4	06/28/24	\$14.4	06/28/24	\$14.4	06/28/24	\$14.4	06/28/24
10037350 Regional Groundwater	FY	23-32	08/1	3/20	09/:	30/27	06/0	7/28	06/2	8/29	06/28	3/30	Q4-FY	22-23
Treatment Improvement	\$38.6	2/26/30	\$38.6	12/27/29	TBD	TBD	TBD	TBD	TBD	TBD	TBD	TBD	\$38.6	12/31/33
10038328 SVWTP	FY	23-32	11/0	01/21	06/2	27/25	11/1	7/25	07/2	8/26	06/2	1/27	Q4-FY	22-23
Long Term Improvements	\$10.5	05/17/27	\$10.5	05/17/27	TBD	TBD	TBD	TBD	TBD	TBD	TBD	TBD	\$29.6	08/10/29
Water Transmission										l				
10034578 CSPL2 Reach 5 Lining	FY	23-32	02/2	25/19	01/3	31/23	09/1	3/23	06/0	5/24	12/24	4/24	Q4-FY	22-23
Replacement	\$23.7	4/7/26	\$12.8	11/30/22	\$23.7	11/30/27	TBD	TBD	TBD	TBD	TBD	TBD	\$23.7	11/30/27
Footnotes:			•		•		•		•	•				

These columns represent forecast project cost and project completion date at the time of award of construction contract (or Award for CM/GC construction work).
 For SVWTP Polymer Feed, project initiation, CER, and 35% Design were completed under WSIP - Closeout - Sunol Valley. Future milestones for this project are to be completed under WECIP.

	Most D	lecent CIP											All Costs are s	hown in million.
		ed Budget	Project	Initiation	С	ER	35% D	esign	95% D	esign	Awarded Co	onstruction ¹	Current	Status
Project Name	Approved Budget	Approved Completion	Forecast Cost	Forecast Completion	Forecast Cost	Forecast Completion	Forecast Cost	Forecast Completion	Forecast Cost	Forecast Completion	Forecast Cost	Forecast Completion	Forecast Cost	Forecast Completion
	а	b	С	d	е	f	g	h	i	j	k	I	m	n
10035029 As- Needed Pipeline	FY	23-32	10/2	22/16	06/3	30/21	12/29	9/23	08/3	0/24	03/2	5/25	Q4-FY	22-23
Repairs	\$7.70	08/25/28	\$6.80	08/25/28	\$6.80	08/25/28	TBD	TBD	TBD	TBD	TBD	TBD	\$7.7	08/25/28
10036839 BDPL4	FY	23-32	05/0	01/20	10/3	31/23	04/29	9/24	07/1	0/24	04/2	2/25	Q4-FY	22-23
PCCP Repair	\$54.7	5/28/25	\$54.7	11/22/23	TBD	TBD	TBD	TBD	TBD	TBD	TBD	TBD	\$54.7	12/31/26
10036840 BDPL 1-4	FY	23-32	09/1	2/16	06/3	30/21	12/29	9/23	08/3	0/24	03/2	5/25	Q4-FY	22-23
Lining Repair	\$10.80	08/25/28	\$9.30	08/25/28	\$9.30	08/25/28	TBD	TBD	TBD	TBD	TBD	TBD	\$10.8	08/25/28
10015071 Corrosion Control	FY	′23-32	01/0	01/10	12/29/17	(Phase I) (Phase II) (Phase III)	12/31/13 (12/31/18 (08/30/24 (Phase II)	07/30/15 11/30/21 (08/30/24 ((Phase II)	12/30/18 02/24/23 (08/01/25 (Phase II)	Q4-FY	22-23
Phase I Phase II Phase III	\$36.5	01/31/28	\$24.9	12/29/34	\$24.9	12/29/34	\$24.9	12/29/34	\$36.5	01/31/28	\$36.5	06/30/28	\$36.5	06/30/28
10015076 San Antonio Pump	FY	23-32	05/1	2/16	N	IA ³	01/28	3/22 ⁴	08/3	0/22	10/1	0/23	Q4-FY	22-23
Station MCC Upgrades	\$12.5	03/19/25	\$7.2	01/27/23	NA	NA	\$12.5	03/19/25	\$12.5	03/19/25	TBD	TBD	\$12.5	06/30/26
10015081 CSPL2 Reaches 2 and 3	FY	23-32	09/1	2/16	01/3	31/23	09/1:	3/23	06/0	5/24	12/2	4/24	Q4-FY	22-23
Rehabilitation	\$82.8	02/18/27	\$55.9	10/10/23	\$82.8	11/30/27	TBD	TBD	TBD	TBD	TBD	TBD	\$82.8	11/30/27
Water Supply & Stor	age													
10036998 Turner Dam and Reservoir	FY	23-32	10/0	11/20	06/3	30/27	06/29	9/28	12/3	1/30	10/2	1/31	Q4-FY	22-23
Improvements	\$7.5	06/29/35	\$7.5	06/29/35	TBD	TBD	TBD	TBD	TBD	TBD	TBD	TBD	\$7.5	06/29/35

- These columns represent forecast project cost and project completion date at the time of award of construction contract (or award of CM/GC scope).
 This represents a project milestone of 50% Design.
 For San Antonio Pump Station MCC, CER was not needed.
 For San Antonio Pump Station MCC 35% Design was replaced with 65%

		lecent CIP red Budget	Project	Initiation	С	ER	35% D	esign	95% D	esign	Awarded Co	onstruction ¹	Current	Status
Project Name	Approved Budget	Approved Completion	Forecast Cost	Forecast Completion	Forecast Cost	Forecast Completion	Forecast Cost	Forecast Completion						
	а	b	С	d	е	f	g	h	i	j	k	l	m	n
10015091 Pilarcitos	FY	23-32	04/0)7/14	09/3	30/24	02/08	3/24	02/0	7/25	11/1:	2/25	Q4-FY	22-23
Dam Improvements	\$30.1	06/29/29	\$25.7	09/05/25	TBD	TBD	TBD	TBD	TBD	TBD	TBD	TBD	\$30.1	06/29/29
10015092 San Andreas Dam Facility Improvements	FY	23-32	12/1	1/13 ³	09/2	29/23 ³	09/30)/24 ³	05/26	5/26 ³	05/04/27 04/10/29 (Q4-FY	22-23
Scope I Scope II	\$32.2	12/30/33	\$26.8	04/20/27	TBD	TBD	TBD	TBD	TBD	TBD	TBD	TBD	\$32.2	12/30/33
Watershed & Lands	Management													
10015108 Sneath Lane Gate/North	FY	23-32	02/0	01/21	03/2	24/22	10/16	6/24	05/09	9/25	10/28	3/25	Q4-FY	22-23
San Andreas	\$6.7	08/02/27	\$6.7	01/27/28	\$6.7	08/02/27	TBD	TBD	TBD	TBD	TBD	TBD	\$12.4	08/02/27
10015113 Southern Skyline Blvd Ridge	FY	23-32	10/3	31/12	03/0	09/15	09/10)/15 ²	01/0	5/18	09/12	2/23	Q4-FY	22-23
Trail Extension	\$25.3	02/02/24	\$18.7	02/25/19	\$18.7	02/25/19	\$18.7	02/25/19	\$19.3	07/22/21	TBD	TBD	\$27.0	06/30/25
10030771 SA-1 Service	FY	23-32	06/3	30/16	01/0	06/22	03/01	/23 ²	03/3	1/23	02/29	9/24	Q4-FY	22-23
Road/Ingoing Road	\$15.8	12/31/26	\$9.6	12/31/26	\$15.8	12/31/26	\$15.8	12/31/26	\$15.8	12/31/26	TBD	TBD	\$21.1	09/30/26

These columns represent forecast project cost and project completion date at the time of award of construction contract (or Award for CM/GC construction work).
 This represents a project milestone of 50% Design.
 For San Andreas Dam Facility Improvements, all milestones except Awarded Construction represent the same date for both scopes.

		Recent CIP red Budget	Project	Initiation	С	ER	35% D	esign	95% D	esign	Awarded Co	onstruction ¹	Current	Status
Project Name	Approved Budget	Approved Completion	Forecast Cost	Forecast Completion	Forecast Cost	Forecast Completion	Forecast Cost	Forecast Completion	Forecast Cost	Forecast Completion	Forecast Cost	Forecast Completion	Forecast Cost	Forecast Completion
	а	b	С	d	е	f	g	h	i	j	k	ı	m	n
Buildings and Grour	nds													
10034526 Millbrae Warehouse Settlement & Admin. Bldg. HVAC	FY	723-32	01/0	03/17		' (Scope I) (Scope II)	12/29/18(08/12/22 (08/03/20(03/29/23 (03/09/21 10/10/23(Q4-FY	22-23
Scope I Scope II	\$16.1	09/30/24	\$5.5	11/30/23	\$5.5	11/30/23	\$7.1	06/02/25	\$5.5	11/30/23	\$5.5	11/30/23	\$7.1	06/02/25
10015124 Sunol Long Term Improvements	FY	′23-32	01/0	01/09	04/2	27/12	05/28/13 08/07/14 (03/30/15 10/02/15 (11/08/16 12/10/19 (Q4-FY	22-23
Scope II	\$104.9	08/14/23	\$91.7	09/01/21	\$91.7	09/01/21	\$91.7	09/01/21	\$91.7	09/01/21	\$91.7	09/01/21	\$114.5	12/31/25
10015128 Millbrae Yard Laboratory and	FY	′23-32	11/0	02/15	10/3	31/23	04/0	5/24	10/0	3/24	04/2	8/26	Q4-FY	22-23
Shop Improvements	\$169.60	03/30/29	\$24.50	05/03/23	TBD	TBD	TBD	TBD	TBD	TBD	TBD	TBD	\$237.50	09/13/30

^{1.} These columns represent forecast project cost and project completion date at the time of award of construction contract (or Award for CM/GC construction work).

6. PROJECT PERFORMANCE SUMMARY*

All costs are shown in \$1,000s

Project Name	Active Phase (a)	CIP Approved Budget (b)	Current Approved Budget (c)	Current Forecast Cost (d)	Expenditures to Date (e)	Cost Variance (f=c-d)	% Cost Changes (g=f/c)	CIP Completion Date (h)	Approved Completion Date (i)	Forecast Completion Date (j)	Schedule Variance (Days) (k=i-j)
	(**)	(+)	(++)			(+++)	(+++)	(+)	(++)		(+++)
Water Treatment											
10033123 SVWTP Ozone (CUW27202)	DS	\$192,816	\$192,816	\$213,972	\$14,247	(\$21,157)	(11%)	06/30/28	06/30/28	11/21/28	(144)
10015064 SVWTP Short Term Improvements	DS	\$60,035	\$60,035	\$65,871	\$9,809	(\$5,836)	(10%)	05/17/27	05/17/27	12/29/27	(226)
10037628 SVWTP Polymer Feed Facility	DS	\$19,046	\$19,046	\$15,620	\$551	\$3,426	18%	08/01/25	08/01/25	07/09/27	(707)
10037349 HTWTP Filter Underdrain Replacement	CN	\$14,404	\$14,404	\$14,404	\$6,429	\$0	0%	06/28/24	06/28/24	06/28/24	0
10037350 Regional Groundwater Treatment Improvement	PL	\$38,600	\$38,600	\$38,605	\$2,022	(\$5)	0%	02/26/30	02/26/30	12/31/33	(1,404)

** Phase Status Legend PL Planning DS Design BA Bid & Award CN Construction MP Multiple-Phase

- (+) CIP Approved Budget and Project Completion Date: The budget and schedule approved as part of 10-year CIP for FY23-32.
- (++) Current Approved Budget and Schedule: The budget and schedule approved as part of 10-year CIP for FY23-32, plus any additional budget and schedule changes approved by the Commission as part of construction contract award.
- (+++) Negative number reflects cost overrun (or schedule delay) and positive number reflects cost underrun (or ahead of schedule). Projects with a forecasted cost overrun greater than 10%, or forecasted delay of greater than 6 months or 10%, will be highlighted in grey.

^{*} Does not include projects in closeout, completed, not initiated,on hold, deleted projects, and projects combined with other projects.

Project Name	Active Phase (a)	CIP Approved Budget (b)	Current Approved Budget (c) (++)	Current Forecast Cost (d)	Expenditures to Date (e)	Cost Variance (f=c-d)	% Cost Changes (g=f/c)	CIP Completion Date (h)	Approved Completion Date (i) (++)	Forecast Completion Date (j)	Schedule Variance (Days) (k=i-j) (+++)
10038328 SVWTP Long Term Improvements	PL	\$10,483	\$10,483	\$29,587	\$79	(\$19,104)	(182%)	05/17/27	05/17/27	08/10/29	(816)
Water Transmission	n										
10034578 CSPL2 Reach 5 Lining Replacement	DS	\$23,697	\$23,697	\$23,696	\$1,752	\$0	0%	04/07/26	04/07/26	11/30/27	(602)
10035029 As- Needed Pipeline Repairs	DS	\$7,724	\$7,724	\$7,724	\$711	\$0	0%	08/25/28	08/25/28	08/25/28	0
10036839 BDPL4 PCCP Repair	PL	\$54,750	\$54,750	\$54,751	\$1,052	(\$1)	0%	05/28/25	05/28/25	12/31/26	(582)
10036840 BDPL 1-4 Lining Repair	DS	\$10,764	\$10,764	\$10,764	\$561	\$0	0%	08/25/28	08/25/28	08/25/28	0
10015071 Corrosion Control	CN	\$36,536	\$36,536	\$36,536	\$8,833	\$0	0%	01/31/28	01/31/28	06/30/28	(151)
10015076 San Antonio Pump Station MCC Upgrades	ВА	\$12,500	\$12,500	\$12,500	\$2,221	\$0	0%	03/19/25	03/19/25	06/30/26	(468)

** Phase Status Legend PL Planning DS Design BA Bid & Award CN Construction MP Multiple-Phase

- (+) CIP Approved Budget and Project Completion Date: The budget and schedule approved as part of 10-year CIP for FY23-32.
- (++) Current Approved Budget and Schedule: The budget and schedule approved as part of 10-year CIP for FY23-32, plus any additional budget and schedule changes approved by the Commission as part of construction contract award.
- (+++) Negative number reflects cost overrun (or schedule delay) and positive number reflects cost underrun (or ahead of schedule). Projects with a forecasted cost overrun greater than 10%, or forecasted delay of greater than 6 months or 10%, will be highlighted in grey.

^{*} Does not include projects in closeout, completed, not initiated,on hold, deleted projects, and projects combined with other projects.

Project Name	Active Phase (a)	CIP Approved Budget (b)	Current Approved Budget (c)	Current Forecast Cost (d)	Expenditures to Date (e)	Cost Variance (f=c-d)	% Cost Changes (g=f/c)	CIP Completion Date (h)	Approved Completion Date (i)	Forecast Completion Date (j)	Schedule Variance (Days) (k=i-j)
	(**)	(+)	(++)			(+++)	(+++)	(+)	(++)		(+++)
10015081 CSPL2 Reaches 2 and 3 Rehabilitation	DS	\$82,813	\$82,813	\$82,813	\$2,681	\$0	0%	02/18/27	02/18/27	11/30/27	(285)
Water Supply & St	orage										
10036998 Turner Dam and Reservoir Improvements	PL	\$7,500	\$7,500	\$7,500	\$3,282	\$0	0%	06/29/35	06/29/35	06/29/35	0
10015091 Pilarcitos Dam Improvements	PL	\$30,087	\$30,087	\$30,087	\$4,666	\$0	0%	06/29/29	06/29/29	06/29/29	0
10015092 San Andreas Dam Facility Improvements	PL	\$32,195	\$32,195	\$32,195	\$4,222	\$0	0%	12/30/33	12/30/33	12/30/33	0
Watershed & Land	s Manage	ment									
10015108 Sneath Lane Gate/North San Andreas	PL	\$6,698	\$6,698	\$12,393	\$574	(\$5,695)	(85%)	08/02/27	08/02/27	08/02/27	0
10015113 Southern Skyline Blvd Ridge Trail Extension	ВА	\$25,274	\$25,274	\$26,956	\$6,362	(\$1,683)	(7%)	02/02/24	02/02/24	06/30/25	(514)

^{*} Does not include projects in closeout, completed, not initiated,on hold, deleted projects, and projects combined with other projects.

** Phase Status Legend PL Planning DS Design BA Bid & Award CN Construction MP Multiple-Phase

- (+) CIP Approved Budget and Project Completion Date: The budget and schedule approved as part of 10-year CIP for FY23-32.
- (++) Current Approved Budget and Schedule: The budget and schedule approved as part of 10-year CIP for FY23-32, plus any additional budget and schedule changes approved by the Commission as part of construction contract award.
- (+++) Negative number reflects cost overrun (or schedule delay) and positive number reflects cost underrun (or ahead of schedule). Projects with a forecasted cost overrun greater than 10%, or forecasted delay of greater than 6 months or 10%, will be highlighted in grey.

Project Name	Active Phase (a)	CIP Approved Budget (b)	Current Approved Budget (c)	Current Forecast Cost (d)	Expenditures to Date (e)	Cost Variance (f=c-d)	% Cost Changes (g=f/c)	CIP Completion Date (h)	Approved Completion Date (i)	Forecast Completion Date (j)	Schedule Variance (Days) (k=i-j)
	(**)	(+)	(++)			(+++)	(+++)	(+)	(++)		(+++)
10030771 SA-1 Service Road/Ingoing Road	ВА	\$15,817	\$15,817	\$21,054	\$1,475	(\$5,237)	(33%)	12/31/26	12/31/26	09/30/26	92
Buildings and Gro	unds										
10034526 Millbrae Warehouse Settlement & Admin. Bldg. HVAC	DS	\$16,080	\$16,080	\$7,149	\$2,243	\$8,931	56%	09/30/24	09/30/24	06/02/25	(245)
10015124 Sunol Long Term Improvements	CN	\$104,914	\$104,914	\$114,494	\$101,566	(\$9,580)	(9%)	08/14/23	08/14/23	12/31/25	(870)
10015128 Millbrae Yard Laboratory and Shop Improvements	PL	\$169,563	\$169,563	\$237,533	\$6,991	(\$67,970)	(40%)	03/30/29	03/30/29	09/13/30	(532)

** Phase Status Legend PL Planning DS Design BA Bid & Award CN Construction MP Multiple-Phase

- (+) CIP Approved Budget and Project Completion Date: The budget and schedule approved as part of 10-year CIP for FY23-32.
- (++) Current Approved Budget and Schedule: The budget and schedule approved as part of 10-year CIP for FY23-32, plus any additional budget and schedule changes approved by the Commission as part of construction contract award.
- (+++) Negative number reflects cost overrun (or schedule delay) and positive number reflects cost underrun (or ahead of schedule). Projects with a forecasted cost overrun greater than 10%, or forecasted delay of greater than 6 months or 10%, will be highlighted in grey.

^{*} Does not include projects in closeout, completed, not initiated,on hold, deleted projects, and projects combined with other projects.

7. PROJECT STATUS REPORT

10033123 - SVWTP Ozone (CUW27202)

Project Description: In recent years, SFPUC's Sunol Valley Water Treatment Plant (SVWTP) has experienced more frequent taste and odor (T&O) events from seasonal algal blooms than had occurred historically. This project's objective is to install ozone treatment facilities as a long-term solution to control T&O events encountered in the raw water supply from both the San Antonio and Calaveras Reservoir sources. This project will improve the reliability to meet water quality goals especially during warm months and during Hetch Hetchy shutdowns.



Key Milestones	Environmental Approval	Bid Advertisement	Construction NTP	Construction Final Completion
Current Forecast	07/13/23	08/29/23	03/04/24	11/22/27

Progress and Status:

During the reporting period, the 100% design package was further developed to address stakeholder comments. The notice of upcoming advertisement was posted to SFPUC's bidding site, and an advertisement was in development for inclusion in the August issue of Engineering News-Record. An amendment to the SVWTP Expansion and Treated Water Reservoir Environmental Impact Report continued to be developed to cover work under this project.

Issues and Challenges:

The budget variance is due to further design developments, an updated construction cost estimate, and increased project delivery costs, including both construction management and design support services. The schedule variance is due to additional duration forecast for the Construction phase due to further design developments and additional time forecast for the Bid and Award phase to mitigate anticipated risks.



Existing Facilities and Trees to be Removed

10015064 - SVWTP Short Term Improvements

Project Description: The primary objective of the SVWTP Short Term Improvements project is to improve regional delivery reliability by addressing various conditions and deficiencies of the Sunol Valley Water Treatment Plant (SVWTP). Upgrades were identified through condition assessments and operations staff observations, review of level of service, subsequent feasibility studies, and alternative analyses.

Program: Water Treatment **Project Status: Design Environmental Status:** Active (EIR) **Project Schedule: Project Cost:** Approved 03/03/14 05/17/27 Approved \$ 60.03 M Forecast 03/03/14 12/29/27 Forecast \$ 65.87 M \$ 9.81 M Actual Project Percent Complete: 22.4%

Key Milestones	Environmental Approval	Bid Advertisement	Construction NTP	Construction Final Completion
Current Forecast	07/13/23	12/11/23	07/01/24	07/01/27

Progress and Status:

During the reporting period the 95% design package was issued to stakeholders for review. The reviewers' comments were collected and are being reviewed for incorporation into the 100% design. Development of the 95% construction cost estimate continued.

Issues and Challenges:

The Short-Term Improvements project scope has been revised to include nine critical scope items to address plant reliability issues identified by Water Supply and Treatment Division. The budget variance is due to construction and project delivery cost increases since the draft Conceptual Engineering Report. The schedule variance is due to longer Conceptual Engineering Report and design phase durations needed to sequence and detail the requirements for the additional nine scope items. A longer construction duration is also anticipated due to the changes in scope, extended anticipated construction material lead times, and need to coordinate construction within the limited time frames of facility outages.



Existing Leaks at Expansion Joints

10037628 - SVWTP Polymer Feed Facility

Project Description: At the Sunol Valley Water Treatment Plant (SVWTP), the new flocculation/sedimentation basin built in 2013 as well as the other 4 existing basins that are each rated at a capacity of 40 million gallons per day (mgd) were not able to achieve their capacity under all operating and water quality scenarios. A basin optimization plan was prepared to address the performance; it recommended adding a flocculant aid polymer system. The project will build a polymer feed facility that will serve all five sedimentation basins to optimize plant water production.



Key Milestones	Environmental Approval	Bid Advertisement	Construction NTP	Construction Final Completion
Current Forecast	07/13/23	06/28/24	03/03/25	08/31/26

Progress and Status:

During the reporting period, coordination continued for the future full-scale tests at Sunol Valley Water Treatment Plant to confirm the need and design criteria for polymer systems in the five sedimentation basins. The project team continued coordination on securing the polymer testing equipment.

Issues and Challenges:

The schedule variance is due to the need to perform additional full scale plant testing to verify performance assumptions. The full-scale testing is planned to begin in Summer 2023. After testing is complete, any needed scope refinements will be identified, confirmed, and implemented through this project. The budget variance is due to adoption of the preferred cost savings option identified from the 65% cost estimate.



Sample Metering Pump

10037349 - HTWTP Filter Underdrain Replacement

Project Description: Over twenty projects have been identified to improve the performance and reliability of the Harry Tracy Water Treatment Plant (HTWTP). However, underdrains in two filters in a bank of six have failed since 2019 and replacement of the underdrains is being prioritized to restore the plant's treatment capacity and reliability. The remaining projects will be deferred to future CIP Planning.



Key Milestones	Environmental Approval	Bid Advertisement	Construction NTP	Construction Final Completion
Current Forecast	10/29/21 A	04/21/22 A	10/03/22 A	12/29/23

Progress and Status:

Construction under Contract WD-2887, Harry Tracy Water Treatment Plant - Filters No. 1 to 6 Underdrain Replacement, continued and is approximately 60% complete. New stainless-steel underdrains and filter media were installed for Filters 2, 4, and 6. Backwashing to remove fine particles from the filter media in Filters 2, 4, and 6 has begun. Demolition and removal of the existing plastic underdrains and filter media was completed for Filters 1, 3, and 5. Preparation of the filter boxes including concrete repairs, re-coating of the main air distribution header piping, installation of new lateral air piping, and placement of floor leveling grout for Filters 1, 3 and 5 is in progress. Fabrication of the new stainless-steel underdrains continued for Filters 1, 3, and 5.

Issues and Challenges:

None at this time.



Placement of Filter Media

10037350 - Regional Groundwater Treatment Improvement

Project Description: The purpose of this project is to improve the performance of the Regional Groundwater Wells and treatment systems in the South Westside Basin for reliable use during dry years. In normal and wet years, the SFPUC will supply treated surface water to Daly City, San Bruno, and Cal Water to be used in place of their typical groundwater supply, thereby increasing the volume of groundwater in storage that can be pumped as supplemental water in dry years. This project will address emerging well water quality issues that require treatment, will provide additional reliability for treatment systems at the wells, and will evaluate the potential for a consolidated treatment facility (through Alternatives Analysis only). If a centralized treatment alternative is selected, the estimated project cost could potentially be \$250 million, which includes construction of approximately 14 miles of 8" to 24" diameter pipeline, a pump station, storage tanks, treatment facilities, and other ancillary facilities. This project will build auxiliary water treatment facilities as well as other enhancements to increase the reliability and efficiency for maintenance and operation of the well stations.



Key Milestones	Environmental Approval	Bid Advertisement	Construction NTP	Construction Final Completion
Current Forecast	08/21/29	11/30/29	07/01/30	06/30/33

Progress and Status:

The project team continued to assess the planning and longterm implementation strategy of the project due to the delay in funding. The project team also resumed drafting a request for proposals to procure a consultant to assist with planning.

Issues and Challenges:

The overall schedule has been extended to accommodate 10-Year CIP budget restrictions, resulting in a current delay of construction funding for the project until 2034. Project planning will continue in anticipation of future funding for construction.



Typical Well Station

10038328 - SVWTP Long Term Improvements

Project Description: The primary objective of the SVWTP Long Term Improvements project is to improve regional delivery reliability by addressing various conditions and deficiencies of the Sunol Valley Water Treatment Plant (SVWTP). Upgrades were identified through condition assessments and operations staff observations, review of level of service, subsequent feasibility studies, and alternative analyses.




Key Milestones	Environmental Approval	Bid Advertisement	Construction NTP	Construction Final Completion
Current Forecast	10/29/25	01/11/27	08/23/27	02/14/29

Progress and Status:

During the quarter, work on a request for proposals for professional services support continued. The construction budget for the project has been deferred until 2033.

Issues and Challenges:

The re-sequenced scope for the SVWTP Long-Term Improvements project will include 16 scope items to address plant reliability issues identified by Water Supply and Treatment Division, including five additional scope items that were postponed from the SVWTP Short-Term Improvements Project. The budget variance is due to the re-sequenced scope items and increases in construction costs and project delivery costs. The schedule variance is due to the rescoping of the project and need for a professional services contract, delaying start of construction until 2027. Funding has been reduced to accommodate 10- Year CIP budget restrictions; project planning will continue on-schedule in anticipation of future funding for construction.



Concrete Damage at Caustic Soda Line

10034578 - CSPL2 Reach 5 Lining Replacement

Project Description: Crystal Springs Pipeline No. 2 (CSPL2) runs from Crystal Springs Pump Station to University Mound Reservoir. It delivers potable and emergency water supply to San Francisco and to several cities along the Peninsula. Reach 5 of CSPL2, 60" in diameter, from Millbrae Yard to Baden Pump Station (approximately 3.8 miles) in the cities of South San Francisco and San Bruno is over 80 years old and has extensive lining failures. This project would replace approximately 3.8 miles of coal tar lining with cement mortar lining (CML), upgrade 34 appurtenances to meet current standards, and improve access and shutdown flexibility for maintenance by installing 5 manway structures and one 60" diameter valve on CSPL2 and one 48" diameter valve on San Andreas Pipeline No. 1 (SAPL1) near Baden Pump Station.



Key Milestones	Environmental Approval	Bid Advertisement	Construction NTP	Construction Final Completion
Current Forecast	09/18/20 A	09/20/24	05/01/25	05/31/27

Progress and Status:

Notice to Proceed was issued for consultant design support services, and detailed design for the re-lining work began. Detailed design for the pre-purchase of valves for safe pipeline entry also began. Outreach to property owners and agencies where construction will be occurring continued.

Issues and Challenges:

The schedule variance is due to the additional time that was needed in the planning phase to evaluate water quality concerns with the level of coal tar removal and the type of lining and to evaluate various methods to achieve safe pipeline entry.



Typical Air Valve to be Upgraded

10035029 - As-Needed Pipeline Repairs

Project Description: Water Supply and Treatment Division's (WSTD) maintenance and inspection program inspects the regional pipeline system on an ongoing basis. However, when repairs are identified to be needed following inspections and when emergency repairs are needed, a contractor is not readily available to perform the repairs. This project will increase system reliability by reducing the duration and number of outages since a prequalified, as-needed contractor will be available to complete repairs immediately following inspections or in emergencies. This project will repair/replace regional pipeline segments that will be inspected over the next five years, in addition to any emergency repairs that may be needed. The initial construction contract will be 3 years and combined with Project 10036840, BDPL1-4 Lining Repair to provide a sufficient guaranteed scope. Subsequent construction contract(s) will be issued to parallel WSTD's inspection program.



Key Milestones	Environmental Approval	Bid Advertisement	Construction NTP	Construction Final Completion
Current Forecast	11/27/24	12/26/24	08/01/25	02/27/28

Progress and Status:

Health and Safety completed review of the draft technical memorandum, which summarizes the locations of new valves and proposed safe entry measures and will be the basis for the addendum to the Conceptual Engineering Report (CER). The draft CER addendum is being finalized and will be distributed for review early next quarter.

Issues and Challenges:

None at this time.



Valve House where New Isolation Valve will be Installed

10036839 - BDPL4 PCCP Repair

Project Description: Historically, when pre-stressed concrete cylinder pipe (PCCP) fails due to breaks in the spirally wound wire, the high-pressure failure can have catastrophic consequences. Some segments of the Regional Water System are constructed of PCCP. From recent inspections of Bay Division Pipeline No. 4 (BDPL4) Segment D, constructed of PCCP, a large number of wire breaks and circumferential cracks were found in the last 1.25 miles of pipeline that parallels Edgewood Road in Redwood City. In addition, several leaks have surfaced at circumferential cracks and where the pipeline transitions from PCCP to steel. Segments where wire breaks are concentrated will need to be repaired/replaced to prevent catastrophic failure and circumferential cracks and leaks will also be repaired. The first phase of this project will be to repair segments where there are high concentrations of wire breaks, wide circumferential cracks and active leaks. This first phase will include planning, design and construction of repairs. The second phase of the project will be to address the remaining 1.25 miles of pipeline, which includes planning, design and partial encumbrance of a construction contract. The project budget will be reevaluated following completion of the Alternatives Analysis for the second phase. The first construction contract will increase system reliability by rehabilitating approximately 650 feet of 84-inch diameter BDPL4 PCCP in Redwood City.



Key Milestones	Environmental Approval	Bid Advertisement	Construction NTP	Construction Final Completion
Current Forecast	10/31/24	11/25/24	07/01/25	06/30/26

Progress and Status:

The project team is preparing responses to comments on the draft Needs Assessment Report (NAR) for 1.3 miles of Bay Division Pipeline No. 4 Pre-Stressed Concrete Cylinder Pipe (PCCP) in Redwood City. Six segments, approximately 650 feet in total, were identified to be a high priority for repair due to extensive wire breaks, wide circumferential cracks, and active leaks. A Conceptual Engineering Report for an initial phase to repair these six segments is being drafted. Exploratory geotechnical work, which will provide data to be used in the detailed design of the initial repairs, also began. Determination of whether a second phase may be needed will be based on the final NAR.

Issues and Challenges:

The variance in project schedule is due to the additional time taken to evaluate long-term and short-term improvements following the discovery of new leaks in the pipeline.



Exploratory Geotech Soil Boring Work

10036840 - BDPL 1-4 Lining Repair

Project Description: Water Supply and Treatment Division's (WSTD) ongoing pipeline inspection program has identified segments of the BDPL 1-4 and other regional pipelines that require lining repairs. In addition, this project will retain an asneeded contractor to repair linings identified to be deficient by WSTD over the next 5-years. This project will repair the lining in segments of the BDPL 1-4 and other regional pipelines over the next 5 years. The initial construction contract for this project will be 3 years and combined with Project 10035029, As-Needed Pipeline Repair to provide a sufficient guaranteed scope.



Key Milestones	Environmental Approval	Bid Advertisement	Construction NTP	Construction Final Completion
Current Forecast	11/27/24	12/31/24	08/01/25	02/27/28

Progress and Status:

Health and Safety completed review of a draft technical memorandum that summarizes the locations of new valves and proposed safe entry measures and will be the basis for an addendum to the Conceptual Engineering Report (CER). The draft CER addendum is being finalized and will be distributed for review early next quarter.

Issues and Challenges:

None at this time.



Crossover Valve to be Isolated for Safe Entry

10015071 - Corrosion Control

Project Description: This project will implement the corrosion protection and control program as recommended in the Corrosion Control Master Plan completed in August 2010. Sites identified with the worst levels of corrosion were bundled up in the master plan in three phases. Each phase will take several years to implementation. The scope for all phases will be similar, but the number of sites will vary at each phase. Phase 1 construction work for ten sites was completed and accepted on August 27, 2019. Phase 2 has eleven sites and is currently in the design phase. Phase 3 is anticipated to include up to twenty sites depending on the funding.



Key Milestones		Environmental Approval	Bid Advertisement	Construction NTP	Construction Final Completion
	Α	N/A	N/A	11/09/16 A	12/31/18 A
Current Forecast	В	01/31/22 A	05/27/22 A	03/13/23 A	03/06/25
	С	TBD	09/10/25	05/04/26	09/03/27

Progress and Status:

The contractor continued preparation of required submittals for approval by Construction Management and the project team, including excavation permits and the Health and Safety Plan (HASP). The Health & Safety team also reviewed the HASP and has required a survey for naturally occurring asbestos be performed at eleven (11) sites. A consultant specializing in naturally occurring asbestos analysis will be procured through an environmental as-needed contract.

Issues and Challenges:

The overall schedule variance of six months is due to additional time recommended to mitigate schedule risks for Bid and Award and Construction phases.



Typical Anode Well Drilling

Environmental Status: Completed (Cat

10015076 - San Antonio Pump Station MCC Upgrades

Project Description: The San Antonio Pump Station (SAPS) is one of the key facilities in the Sunol Valley; it was constructed in 1965 and modified in 1990. The existing motor control centers (MCC) MCC-A, MCC-B, and MCC-C have been in service since the 1960's and they are approaching the end of their useful life. In order to maintain reliable operation at SAPS, the existing MCCs are being replaced and facility walls are being seismically retrofitted. In order to accommodate the retrofit work, the communications system is being relocated to an adjacent room and the HVAC will be replaced in affected rooms. In addition, a new propane generator will replace the existing diesel generator to serve as reliable backup power to the facility.

Project Cost:

Approved Forecast Actual Status Stat


Key Milestones	Environmental Approval	Bid Advertisement	Construction NTP	Construction Final Completion
Current Forecast	01/03/23 A	06/29/23 A	01/31/24	01/02/26

Progress and Status:

During this reporting period, the contract package was finalized, with all stakeholder comments having been addressed. The construction contract was advertised for bidding on June 29, and bid opening is planned for August 3. The design team is concurrently preparing a design addendum to address the need for additional heating, ventilation, and air-conditioning capacity once the new equipment is operational.

Issues and Challenges:

The schedule variance is due to additional design duration needed for additional utility exploration to complete the foundation design and additional construction duration needed for long lead time items and for the required coordination with Mountain Tunnel shutdowns. The San Antonio Pump Station is a critical Regional Water facility during these shutdowns.



Existing Diesel Emergency Generator in SAPS Facility to be Replaced with New Propane Generator for Backup Power

10015081 - CSPL2 Reaches 2 and 3 Rehabilitation

Project Description: Crystal Springs Pipeline No. 2 (CSPL2) spans from Crystal Springs Pump Station to University Mound Reservoir. It delivers potable water supply to San Francisco and several cities along the Peninsula, Reaches 2 and 3 of CSPL2 in the Town of Hillsborough, unincorporated areas of San Mateo County, the City of San Mateo, and the City of Burlingame are over 80 years old and have deteriorated, with Reach 2 located on eroding slopes with difficult access and Reach 3 containing extensive lining failures. This project will relocate approximately 1.5 miles of 60-inch diameter CSPL2 into Crystal Springs Road by removing the abandoned-in-place 48-inch diameter CSPL1, reline approximately 2.2 miles of CSPL2 with cement mortar lining, and upgrade appurtenances to meet current standards.



Key Milestones	Environmental Approval	Bid Advertisement	Construction NTP	Construction Final Completion
Current Forecast	06/27/24	09/24/24	05/01/25	05/31/27

Progress and Status:

A task order for consultant support was initiated; the consultant began reviewing the Conceptual Engineering Report (CER) and other background information in preparation for starting detailed design.

Issues and Challenges:

Similar to last quarter, the schedule variance is due to the additional time needed in the planning phase to evaluate water quality concerns with the level of coal tar removal and the type of lining, and to evaluate various methods to achieve safe pipeline entry.



Manhole Access to Typical Appurtenances that will be Upgraded

10036998 - Turner Dam and Reservoir Improvements

Project Description: Turner Dam is a 195-foot-high earth embankment dam that was completed in 1965 and impounds San Antonio Reservoir in the East Bay. The dam is regulated by the California Division of Safety of Dams (DSOD). This project is to investigate the seismic stability and hydraulic performance of the Turner Dam and San Antonio Reservoir facilities and to perform necessary upgrades identified during the Planning Phase.

Environmental Status: Not Initiated Program: Water Supply & Storage **Project Status: Planning** (EIR) **Project Schedule: Project Cost:** Approved 10/01/20 06/29/35 Approved \$ 7.50 M Forecast 10/01/20 06/29/35 Forecast \$ 7.50 M Actual \$ 3.28 M Project Percent Complete: 30.0%

Key Milestones	Environmental Approval	Bid Advertisement	Construction NTP	Construction Final Completion
Current Forecast	06/30/31	07/01/31	01/02/32	12/29/34

Progress and Status:

During this reporting period, the project team completed geologic mapping of the left abutment hillside along the intake access road. In addition, the team started evaluating the emergency drawdown capacity and structural stability of the outlet works. The project team also started performing a site-specific hazard assessment, developing a materials characterization, and preparing a geotechnical data report. Visual inspection of the outlet conduit and further investigation of the spillway chute concrete will not occur until next quarter due to reservoir operation constraints.

Issues and Challenges:

None at this time.



Geotechnical Boring performed by Helicopter Access

10015091 - Pilarcitos Dam Improvements

Project Description: The Pilarcitos Dam is an earthen embankment dam that was built in 1866 and raised in 1874; it is the SFPUC's oldest dam and it is regulated by the California Division of Safety of Dams (DSOD). This project will investigate the seismic stability and hydraulic performance of the Pilarcitos Dam and Reservoir facilities, including the dam and forebay outlet structure, spillway, outlet tunnel, and outlet pipeline, and will perform necessary upgrades identified during the Planning Phase.



Key Milestones	Environmental Approval	Bid Advertisement	Construction NTP	Construction Final Completion
Current Forecast	06/30/25	07/09/25	01/02/26	12/31/28

Progress and Status:

The project team completed a draft alternatives analysis report (AAR) and circulated it to internal stakeholders for review. Five scoring panels were selected to complete the scoring and ranking of the five (5) alternatives evaluated in the AAR. In the next quarter, recommended preferred alternative(s) chosen to move forward to conceptual design development will be presented to the Technical Steering Committee. Next quarter will also be the start of development of the conceptual engineering report.

Issues and Challenges:

The planning phase may need to be extended to accommodate the additional time taken for the geotechnical investigation and for additional studies performed for the condition and needs assessment. The overall project schedule and budget will be reforecast once the scope is defined at the end of the alternatives analysis phase.



View from Pilarcitos Dam Looking Upstream

10015092 - San Andreas Dam Facility Improvements

Project Description: The San Andreas dam is a 105-foot-high earthen embankment dam that was built in 1870; it impounds San Andreas Reservoir that is the raw water source for the Harry Tracy Water Treatment Plant, and it is regulated by the California Division of Safety of Dams (DSOD). This project will investigate the seismic stability and hydraulic performance of the San Andreas Dam and Reservoir facilities, including the dam, spillway, emergency outlet, and ancillary facilities, and perform necessary upgrades identified during the Planning Phase..



Key Milestones	Environmental Approval	Bid Advertisement	Construction NTP	Construction Final Completion
Current Forecast	12/31/26	01/04/27	07/01/27	06/29/33

Progress and Status:

During this quarter, the project team continued developing the analysis of alternatives and shortlisted five out of the nine alternatives for further analysis and evaluation. In addition, the project team worked on material characterization and dam embankment stability analysis, prepared a geotechnical data report, and evaluated the emergency drawdown capacity of the outlet works.

Issues and Challenges:

The approved schedule assumed the construction work for the spillway and emergency drawdown outlet structures would be completed under Contract B, reaching substantial completion two years before the dam embankment work under Contract A commenced. Based on the preliminary needs assessment and condition assessment findings, it is now recommended that the alternatives analysis also include analysis for combining the two scopes under a single construction contract. A combined construction contract would necessarily impact the project overall schedule. The project is currently still in the early planning phase, and the overall project schedule and budget will only be reforecast once the scope of work is defined at the end of the alternatives analysis.



Horizontal Geotechnical Boring

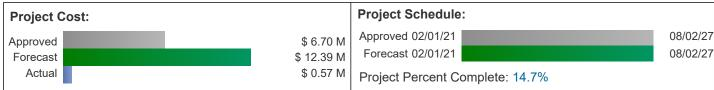
10015108 - Sneath Lane Gate/North San Andreas

Project Description: The 2001 Peninsula Watershed Management Plan identified the need for a new trail connection between San Mateo County's Crystal Springs Regional Trail (North San Andreas) to Golden Gate National Recreation Area's (GGNRA) Sweeney Ridge property at the Sneath Lane Gate. The trail is a critical connection among existing regional trails at the north end of the Peninsula watershed, that will serve hikers, bikers and equestrians.

Program: Watershed & Lands
Management

Project Status: Planning

Environmental Status: Active (MND)



Key Milestones	Environmental Approval	Bid Advertisement	Construction NTP	Construction Final Completion
Current Forecast	01/31/25	07/01/25	01/02/26	02/01/27

Progress and Status:

During this reporting period, the project team refined the project description for the environmental analysis to include the anticipated extent of ground disturbance and the full trail alignment. The consultant team developed the Draft Biological Resources Assessment Report; initiated the National Park Service Application for Permit for Archaeological Investigations to allow the project's cultural resources assessment; and began developing the draft Initial Study/Mitigated Negative Declaration environmental report.

Issues and Challenges:

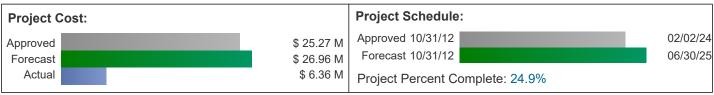
As reported last quarter, the budget variance is due to additional scope refinement and higher estimated escalation rates that resulted in significantly higher forecasted construction costs than previously estimated.



View South from Proposed Trail Alignment

10015113 - Southern Skyline Blvd Ridge Trail Extension

Project Description: The Bay Area Ridge Trail project was started in 1987 by the Bay Area Ridge Trail Council to create an approximately 550-mile long continuous trail for hikers, mountain bicyclists, and equestrians along the ridgelines overlooking San Francisco Bay. The objective of the project is to provide access to the Peninsula watershed, to enhance educational opportunities, and to ensure watershed protection. South of Highway 92, this proposed extension project would construct a 6-mile-long trail on the Peninsula Watershed in San Mateo County between Highway 92 and the Golden Gate National Recreation Area's (GGNRA) Phleger Estate. The project consists of a 6' foot wide, all-weather surface trails; retaining structures to stabilize cut and/or fill slopes; drainage facilities; a 15,000-square-foot parking lot accommodating up to 14 cars; two pre-fabricated restrooms along the trail; site security features; and landscape restoration. North of Highway 92, the project includes construction of a trail segment adjacent to the Fifield Cahill Trail that is compliant with the Americans with Disabilities Act, a 16,000-square foot parking lot, and one pre-fabricated restroom.



Key Milestones	Environmental Approval	Bid Advertisement	Construction NTP	Construction Final Completion
Current Forecast	05/11/21 A	06/09/23 A	11/02/23	05/05/25

Progress and Status:

During the reporting period, the project team issued the construction contract advertisement, performed contractor outreach, and conducted the pre-bid meeting. The project team also responded to questions on the bid documents.

Issues and Challenges:

As reported in the last quarter, the overall schedule variance is due to the additional 14 months required to complete permit requirements under the National Environmental Protection Act in order to be eligible for a grant administered by CalTrans. The overall budget variance is due to new environmental requirements causing increased construction cost and delays to construction contract advertisement leading to increased escalation costs.



View of the Southern Trail Alignment

Program: Watershed & Lands

Environmental Status: Active (EIR)

10030771 - SA-1 Service Road/Ingoing Road

Project Description: The SFPUC has identified landslide and erosion damage that have destabilized service roads (East Shore Service Road and West Shore Service Road) and adjacent areas in three locations on San Francisco Peninsula Watershed lands situated along the San Andreas Reservoir in San Mateo County. The project is to evaluate and repair the damage, and to implement long term solutions for SFPUC staff and contractors to continue to use the roads to access, operate, and maintain SFPUC facilities and watershed lands. Construction for these locations can be done through phases to accommodate budget cash flow.



Project Status: Bid and Award

Key Milestones	Environmental Approval	Bid Advertisement	Construction NTP	Construction Final Completion
Current Forecast	08/17/23	08/25/23	04/01/24	03/30/26

Progress and Status:

For this reporting period, the project achieved the 100% Design milestone and moved into Bid and Award phase. During 95% design, the geotechnical design was reviewed by third-party expert consultant, who recommended modifications to the design incorporating deeper soldier piles During the quarter, 100% design was prepared including changes to the soldier pile design. The 100% cost estimate was prepared including cost increases for the geotechnical changes as well as increased soft costs due to the longer construction duration. A third-party estimator validated the 100% construction cost estimate reached by the design team. Also, during the quarter, a notification letter was sent to the San Francisco Planning Department for concurrence regarding modification to the existing Peninsula Watershed Environmental Impact Report. Multiple environmental permit applications were sent to State and Federal agencies. The forecast to obtain environmental clearance is by the end of December 2023. This construction contract is anticipated to be advertised in August 2023, with award of the contract pending environmental clearance.

Issues and Challenges:

The forecasted cost increased during the quarter due to additional geotechnical improvements and the updated 100% cost estimate including increased costs for the longer construction duration. The previous cost variance was from the addition of a debris boom and anchorage system within the reservoir, and the savings from deleted scope of roadway realignment. The schedule variance is to accommodate time to lower the water level in the reservoir and for additional time anticipated to obtain environmental clearance for the changed scope.



Existing San Andreas Wetlands culvert to be replaced

10034526 - Millbrae Warehouse Settlement & Admin. Bldg. HVAC

Project Description: This project will construct improvements for two buildings located at the Millbrae Yard facility, the Millbrae Warehouse and the Administration Building. The Millbrae Warehouse Settlement project will provide a long-term repair for the displacement (settlement) of the slab between the loading dock and the offices. The slab settlement resulted from expansive clay layers located seven feet below the top of the existing concrete slab. For the Millbrae Administration Building HVAC Upgrades, this project will provide long-term reliable and economical improvements to heating and cooling systems.



	Key Milestones		Environmental Approval	Bid Advertisement	Construction NTP	Construction Final Completion
	Current Forecast	Α	08/31/20 A	09/01/20 A	06/16/21 A	11/24/21 A
		В	01/12/22 A	07/24/23	01/08/24	09/27/24

Progress and Status:

Contract A) Warehouse Settlement; Completed. (Contract B) Administration Building HVAC Upgrades (JOC): The scope of work consists of the retrofit of the existing heating, ventilation, and air conditioning (HVAC) system inside the building rather than replacement of the HVAC system in a location external to the building. Additional scope of work has been identified, which consists of upgrade to the existing pneumatic controls to electronic controls and refurbishment of the existing fans to allow the HVAC system to be more reliable. This is essential to be performed prior to performing other repairs or replacements such as individual zone temperature control. A Job Order Contract (JOC) task order has been initiated, and a contractor has been assigned.

Issues and Challenges:

The budget and schedule variances are due to the reduction of the scope of work. The scope of this project in the previously approved Water Enterprise CIP consisted of removal of the outdated main heating, ventilation, and air conditioning units, and placement of the main components of the new HVAC system outside of the building. The delay is due to time needed to add a subcontractor with experience to perform the work, since neither the prime nor the current subcontractors have the necessary experience. The subcontractor will have five (5) years of experience in the installation and refurbishment of HVAC equipment and Automated Logic Building Management System and possess a C-20 license. The subcontractor will also have experience working at SFPUC facilities.



Existing Millbrae Administration Building

10015124 - Sunol Long Term Improvements

Project Description: The project includes redevelopment of the existing Sunol Yard and construction of a Watershed Center near the Sunol Water Temple. Most of the existing structures at the Sunol Yard date back to 1930 and were converted from the original purpose, residence and barn, to office and shop spaces. The structures contain lead-based paint, asbestos, bats, and bat guano, and did not meet current building, health, or safety codes. The project will demolish six existing dilapidated structures at the Sunol Yard and construct a LEED Gold administration building, shops, fuel station, backup generator system, truck wash station, paving and site restoration.



Key Milestones		Environmental Approval	Bid Advertisement	Construction NTP	Construction Final Completion
Current Forecast	Α	12/02/15 A	03/01/16 A	01/17/17 A	09/15/20 A
	В		08/30/19 A	03/09/20 A	11/28/24

Progress and Status:

Sunol Yard (Contract A): Completed. Watershed Center (Contract B): During the reporting period, negotiation on the substantial completion date, remaining construction items and deficiency list work continued. The public artwork was completed. As reported last quarter, the berm along the building exterior settled due to the winter rains and damaged some of the utility pipelines. The inspection of these damaged utility pipelines was completed this quarter, and discussion on the repairs continued. The submittals and fabrication work continued for exhibits, furniture, fixtures, equipment, site signage, and bluestone etching.

Issues and Challenges:

The budget variance is due to delays related to exhibit redesign work, additional archaeological monitoring and recovery work, costs of project delivery for additional owner-requested scope, and other miscellaneous changes to the original construction contract. A sinkhole developed in the landscape area and may be related to an existing pipeline crossing through the site and connecting downstream to the Sunol filter galleries. Investigation of this pipeline's status and condition is underway by Water Supply and Treatment Division and is not part of the project.



Installation of Video Monitors

10015128 - Millbrae Yard Laboratory and Shop Improvements

Project Description: SFPUC has determined that the existing Millbrae Administration Building must remain operational following a major earthquake, and therefore needs to be retrofitted or replaced to meet essential facility requirements. SFPUC also wants to expand the existing Millbrae Administration Building to merge and house the Water Enterprise staff and equipment from the Rollins Road Facility. This project is necessary to provide Water Enterprise personnel a long term and sustainable campus, and allow the consolidation of work groups for increased staff efficiency. This project will also alleviate shortage of program space, increase efficiency of operations, improve employee working environment with improved heating, ventilation, and air conditioning, improve employee health and safety, and enhance site and building security. A recent planning study has identified several alternatives to meet the project goals. The selected alternative for the Millbrae Yard campus improvements will be implemented in three phases. Phase 1 includes a new laboratory office and new south shop building to alleviate Water Enterprise undersized and outdated workspaces and desire to relocate missioncritical functions to code-compliant structures. This project will provide additional space in the laboratory building by constructing two additional floors on top of it to accommodate the relocation of all personnel from Rollins Road Facility. Phase 2 includes demolition of the existing Administration Building and construction of a new consolidated Administration Building adjacent to the new laboratory building to accommodate other Water Enterprise staff. Phase 3 includes new covered storage for materials and equipment. Only the scope of work for Phase 1 will be implemented under this project to meet near-term needs, minimize disruptions to operations, and allow gradual buildout of the master plan to stay within the 10-year CIP budget.



Key Milestones	Environmental Approval	Bid Advertisement	Construction NTP	Construction Final Completion
Current Forecast	07/03/25	12/12/25	10/01/26	09/17/29

Progress and Status:

The proposed revision to the space planning scheme and the corresponding high level cost estimate for a new proposed conceptual scheme were completed and are currently being reviewed. Preparation of the Request for Proposals (RFP) for engineering services through SF Public Works Contracts group will resume after revision to the scope of work is finalized. The RFP focuses on the civil, structural, mechanical, electrical, and plumbing services.

Issues and Challenges:

The schedule variance is due to the following: planned delay to the start of construction for budgetary reasons; increased project scope leading to increase in the forecast for both bid and award and construction phases; time needed to procure a consultant for engineering services; and additional time needed to complete planning phase to implement the new conceptual scheme for the project. The budget variance is due to increased scope based on the alternatives planning study, including changes to the laboratory and administration buildings, south shop, tenant area, and exterior site.



Rendering of the Proposed Laboratory Building; View from inside Millbrae Yard Campus

8. ON-GOING CONSTRUCTION*

Construction		Schedule		Bud	lget	Vari (Approved	Percent	
Contract	NTP Date	Approved Construction Final Completion**	Current Forecasted Construction Final Completion	Approved Contract Cost	Current Forecasted Cost**	Schedule (Cal Days)	Cost	Complete
Water Treatment								
10037349 - HTWTP Filter Underdrain Replacement - (WD-2887)	10/03/22	12/29/23	12/29/23	\$9,264,300	\$9,264,300	0	\$0	38.6%
Water Transmission								
10015071 - Corrosion Control - (WD-2845)	03/13/23	03/06/25	03/06/25	\$3,601,885	\$3,601,885	0	\$0	0.0%
Buildings and Grounds								
10015124 - Sunol Long Term Improvements - Watershed Center - (WD-2794B)	03/09/20	03/16/22	11/28/24	\$31,179,659	\$34,314,725	(988)	(\$3,135,066)	93.0%

	Approved	Current	Variance			
	Contract Cost	Forecast Cost	Cost	Percent		
Program Total for On- Going Construction	\$44,045,844	\$47,180,910	(\$3,135,066)	(7.1%)		

Note: * This table reflects Active Construction Contracts with an original contract amount greater than \$1M.

^{**} The Forecasted Cost includes all approved, pending, and potential change orders; and Final Completion includes all approved, pending, and potential change orders, and trends.

9. PROJECTS IN CLOSEOUT

Project Title	Current Approved Construction Phase Completion	Actual Construction Phase Completion	Current Approved Construction Phase Budget	Construction Phase Expenditures To Date
Watershed & Lands Management				
10015110 - EBRPD WATER SYSTEM	08/16/22	08/16/22	\$2,634,808	\$2,274,039
Buildings and Grounds				
10033555 - Rollins Road Building Renovations (CUW27703)	06/30/22	12/31/22	\$2,737,000	\$893,731
TOTAL			\$5,371,808	\$3,167,770

10. COMPLETED PROJECTS

There are no completed projects.



II. Local Capital Improvement Program



1. CAPITAL IMPROVEMENT PROGRAM DESCRIPTION

The San Francisco Public Utilities Commission (SFPUC) Water Enterprise manages a complex water supply system stretching from the Sierra to San Francisco and featuring a series of reservoirs, tunnels, pipelines, and treatment systems. Two unique features of this system stand out: the drinking water provided is among the highest quality in the world, and water deliveries are made to most customers without the use of power, by gravity flow, while generating power at the same time.

The SFPUC is the third largest municipal utility in California, serving 2.7 million residential, commercial, and industrial customers in the Bay Area. Approximately one-third of the delivered water goes to retail customers in San Francisco, while wholesale deliveries to 26 suburban agencies in Alameda, Santa Clara, and San Mateo counties comprise the other two-thirds.

The Local Water System is located primarily within the City and County of San Francisco and consists of water storage and treatment facilities; water transmission and distribution infrastructure; buildings and structures for facilities and employees; communications systems; and various lands in the City and County of San Francisco. In addition, the Local Water System includes several other small retail systems in Alameda, Santa Clara and San Mateo Counties where the SFPUC directly retails water to various customers. Groundwater in San Francisco is under the jurisdiction of the SFPUC; the Westside Basin is the only viable aquifer for municipal use. Additionally, the Local Water System includes the Emergency Firefighting Water System (EFWS) used for fire suppression in San Francisco and developer-funded assets that have been conveyed to the SFPUC.

The Local Water System Capital Improvement Program (Local Water CIP) is a 10-year proposed appropriations plan of scheduled projects to physically improve the system assets and maintain level of service goals. This Local Water CIP is updated every two years (with minor modifications in the off years) and integrated with the SFPUC's 10-year Financial Plan and rate-setting.

There are seven (7) groupings of projects in the Local Water CIP in addition to a separate set of programmatic projects used for feasibility planning, for future capital projects, and for implementation of permit compliance activities. The categories are:

- Local Water Supply
- Local Water Conveyance/Distribution
- Local Reservoirs and Tanks Improvements
- Pump Station Improvements
- Automated Water Meter Reading
- Buildings and Grounds Improvements
- Emergency Firefighting Water System

A project is formally initiated (Project Initiation) when the planning process begins, a project manager is assigned, and the project's initial **Approved Budget** consistent with the most recently adopted Local Water CIP is established.

Projects move from the planning, design, and environmental review phase to contract-award and construction phase when **Project Approval** occurs through an action by the Commission, usually at the

same time CEQA findings are adopted. The Commission may also make decisions about a project's scope, budget, or schedule during annual review and approval of the Local Water CIP.

While a project is active, additional budget modifications outside of the annual CIP process require approval of the Assistant General Manager (AGM) for the Water Enterprise. When and if these budget modifications occur, the modified budget becomes the new **Approved Project Budget**.

Outside of formal budget adjustments, the project manager regularly estimates and records the anticipated final project cost and schedule as the **Forecasted Cost** and **Forecasted Schedule**.

Minor modifications to scope or schedule must be approved by increasing levels of management, with major modifications requiring approval by the Program Director and AGMs of Infrastructure and Water Enterprise. Most scope, schedule, and budget changes must be pre-approved by the Change Control Board which consists of managers within the Water Enterprise and Infrastructure Division. Final Project Closeout must be approved by the AGMs for Infrastructure and Water Enterprise.

Changes to the approved baseline program, including any changes to continuing projects' scopes, schedules, and budgets, are proposed as part of the bi-annually updated 10- year CIP to be approved by the SFPUC Commission. The proposed revisions to the program become the new baseline for new and continuing projects' scopes, schedules, and budgets in the beginning of the new fiscal year following SFPUC Commission approval.

2. CAPITAL IMPROVEMENT PROGRAM STATUS

This Quarterly Report presents the progress made on Local Water projects between April 1, 2023 and June 30, 2023. This document serves as the fourth (4th) Quarterly Report in Fiscal Year 2022-2023 (FY23) published for the Water Enterprise Capital Improvement Program.

The 2022 Approved Water Enterprise CIP is a subset of the Regional and Local Water Enterprise 10-year CIP for FY2023-2032 adopted by the Commission on February 08, 2022, under Resolution No. 22-0031, and includes individual projects over \$5 million that were then currently active or intended to be active by June 30, 2022 at the time approved by the Commission.

The 2022 Approved Local Water Enterprise CIP (2022 Local WECIP) has eleven (11) projects. No Local project is in "Not Initiated" status

Figure 2.1 shows the total Current Approved Budget for the Local projects in each phase of the program as of June 30, 2023. The number of projects currently active in each phase is shown in parentheses.

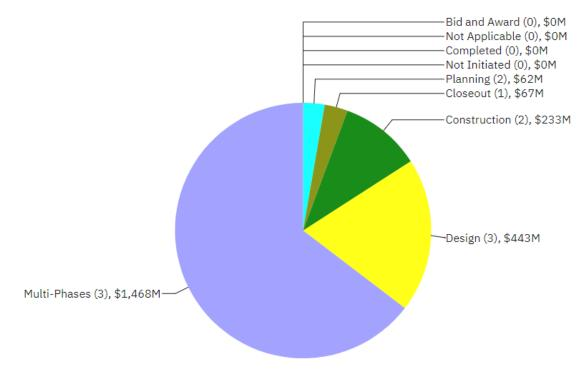


Figure 2.1 Total Current Approved Budget for Local Projects Active in Each Phase

Figure 2.2 shows the number of Local projects in the following phases as of June 30, 2023: Preconstruction, Construction, and Post-construction.

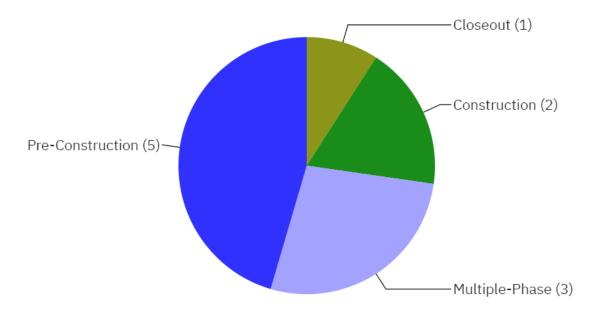


Figure 2.2 Number of Local Projects in Pre-construction, Construction, and Post-construction

Figure 2.3 summarizes the environmental review status of the Local projects as of June 30, 2023.

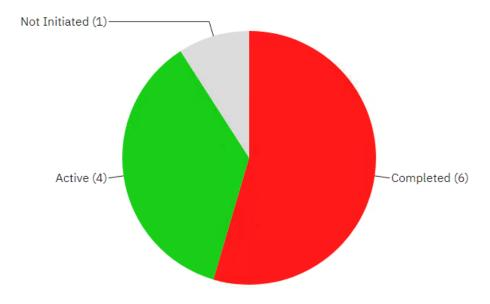
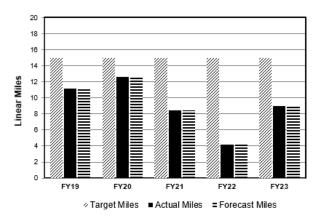


Figure 2.3 Local Program Environmental Status

The Local Water Conveyance/Distribution System Program has an annual goal to replace or improve a target of 15 miles of water mains in San Francisco. Figure 2.4 shows the planned and actual miles of pipeline projects that have reached substantial completion since FY19. The actual in-service mileage for FY23 is 9 miles which did not meet the target of 15 miles due to a reduction in program budget for FY22 and FY23.



	FY19	FY20	FY21	FY22	FY23
Target Miles	15.0	15.0	15.0	15.0	15.0
Actual Miles	11.2	12.6	8.4	4.2	9.0
Forecast Miles					9.0

Figure 2.4 Water Conveyance/Distribution System Program - Linear Miles by Fiscal

Water main replacement projects with construction underway in the 4th quarter of FY23 included the City streets of 19th Avenue, Vicente Street, Prospect Avenue, L-Taraval Segment B, Diamond Street, and Laidley Street. The Notice to Proceed for Hampshire Street project was issued on June 13.

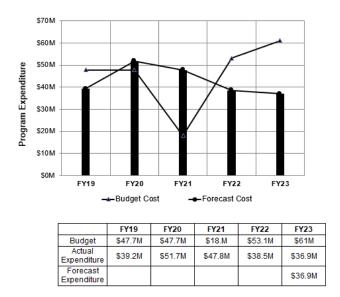


Figure 2.5 Water Conveyance/Distribution System Program - Expenditure by Fiscal Year

Figure 2.5 shows the annual total program expenditure by fiscal year for the pipeline replacement program. The program total expenditure for FY23 is \$36.9M.

3. CAPITAL IMPROVEMENT PROGRAM COST SUMMARY

Table 3 provides an overall program-level cost summary by categories of projects for the Water Enterprise CIP Local Program. It shows the Expenditures to Date, Current Approved Budgets, Q4/FY22-23 Forecast Costs, Cost Variance between the Current Approved Budgets and Forecast Costs, and Variance Over Reporting Period (difference between cost forecasts reported in Q3/FY22-23 and that reported in Q4/FY22-23).

The total Current Approved Budget (including Regional and Local Programs) and Current Forecast Cost at completion are \$3,266.5 million and \$3,090.9 million, respectively. The Current Approved Budget and Forecast Cost at completion for only the Local Water Program (including construction contingency) are at \$2,271.4 million and \$1,973.4 million respectively.

The overall 2022 Local WECIP positive Cost Variance of \$297.97M in Table 3 was reported in the second quarter; there are no new cost variances during this quarter. Previous cost variances can be attributed to the following projects and their variances provided below; the reasons for the project variances are reported in Section 7:

- 19063 Local Water Conveyance/Distribution System forecasted cost decreased by \$310.04M.
- 10033818 Town of Sunol Pipeline forecasted cost increased by \$1.35M.
- 10015223 College Hill Reservoir Outlet forecasted cost increased by \$6.50M.
- 10015231 Harding Park Pump Station forecasted cost increased by \$0.19M.
- 10015240 San Francisco Groundwater Supply forecasted cost increased by \$0.35M.
- EFWS Pump Stations forecasted cost increased by \$3.68M.

Please refer to the section of I.3 of this report for more details about the reported cost variance for the Regional Water Program.

Table 3. Program Cost Summary

Programs	Expenditures To Date (\$ Million) (A)	Current Approved Budget (\$ Million)	Q4/FY22-23 Forecast Costs (\$ Million) (C)	Cost Variance (\$ Million) (D = B - C)	Variance Over Reporting Period* (\$ Million) (E)
Local Program	\$878.32	\$2,271.39	\$1,973.42	\$297.97	
Water Transmission	\$480.42	\$1,273.20	\$964.51	\$308.69	-
Local Water Supply	\$267.12	\$322.54	\$322.88	(\$0.35)	-
Local Tanks/Reservoir Improvements	\$11.93	\$19.28	\$25.78	(\$6.50)	-
Pump Stations	\$0.62	\$6.53	\$6.72	(\$0.19)	-
Buildings and Grounds	\$5.67	\$393.60	\$393.60	-	-
Emergency Firefighting Water System	\$112.55	\$256.25	\$259.92	(\$3.68)	-
Regional Program	\$190.84	\$995.12	\$1,117.44	(\$122.32)	(\$5.84)
PROGRAMS TOTAL	\$1,069.16	\$3,266.51	\$3,090.86	\$175.66	(\$5.84)

^{*} Negative number reflects cost increases since last quarter, and positive number reflects cost reduction since last quarter.

4. CAPITAL IMPROVEMENT PROGRAM SCHEDULE SUMMARY

Figure 4 compares the 2022 Approved Schedule and the Current Forecast Schedule for the Local Water CIP. As shown in Table 4, the 2022 Approved and Forecast Schedule completion for the overall Water Enterprise CIP (including Regional and Local Programs) are each in June 2035. The 2022 Approved and Forecast Schedule completion for the Local CIP are in June 2032 and June 2033 respectively.

Data Date: 06/30/23

2022 Approved Current Forecast

03/03/03

03/03/03

2003

2003

2003

2003

2003

2003

Figure 4. Local Program Schedule Summary

Table 4. 2022 Approved vs. Current Forecast Schedule Dates

Programs	Current Approved Project Start	Actual Start*	Current Approved Completion	Current Forecast Completion	Schedule Variance (Months)
Water Regional	01/01/09	01/01/09 A	06/29/35	06/29/35	_
Water Local	03/03/03	03/03/03 A	06/30/32	06/30/33	12 (Late)
Overall Water Enterprise CIP	03/03/03	03/03/03 A	06/29/35	06/29/35	

^{* &}quot;A" represents the actual date.

The reason for the schedule variance for the Local Water Program is due to the addition of one year of budget for the Local Water Conveyance/Distribution System project; this is a rolling capital project that has funding added annually.

5. BUDGET AND SCHEDULE TREND SUMMARY

Starting with the first quarter (Q1) of FY21-22 Quarterly Report, a revised report format includes a new Table 5, titled Budget and Schedule Trend Summary. This Table 5 contains all approved Local Water projects that are active and in any of the planning, design, bid and award, or construction phases of the project. The table excludes any projects that are either not-initiated, on-hold, in closeout, or completed.

During the reporting period, the following Local project achieved a major project milestone:

• Construction notice-to-proceed (NTP) for Local Water Conveyance/Distribution System (Hampshire Street project).

Table 5. Budget and Schedule Trend Summary

All Costs are shown in million.

	Most Re Approve		Project I	nitiation	С	ER	35% Г	Design	95% [Design	Awarded C	onstruction ¹	Curren	t Status
Project Name	Approved Budget	Approved Completion	Forecast Cost	Forecast Completion	Forecast Cost	Forecast Completion	Forecast Cost	Forecast Completion	Forecast Cost	Forecast Completion	Forecast Cost	Forecast Completion	Forecast Cost	Forecast Completion
	а	b	С	d	е	f	g	h	i	j	k	I	m	n
WECIP - Local														
Water Transmission														
10033816 Potable Emergency	FY2	3-32	08/1	2/19	N	/A	N	/A	N	/A	N	/A	Q4-FY	/22-23
Firefighting Water System ²	\$55.0	06/30/28	\$44.8	06/30/28	N/A	N/A	N/A	N/A	N/A	N/A	N/A	N/A	\$55.0	06/30/29
10033818 Town of	FY2	3-32	06/17/19		11/0)1/21	10/1	4/22 ³	07/1	4/23	03/2	2/24	Q4-FY	(22-23
Sunol Pipeline	\$6.7	04/04/25	\$5.0	04/03/23	\$5.0	04/03/23	\$8.0	05/30/25	\$8.0	05/30/25	TBD	TBD	\$8.0	05/30/25
19063 Local Water	FY23-32		N/A		Various		Var	ious	Var	ious	Var	ious	Q4-FY22-23	
Conveyance / Distribution System ⁴	\$1,211.50	06/30/32	N/A	N/A	N/A	N/A	N/A	N/A	N/A	N/A	N/A	N/A	\$901.5	06/30/33
Local Water Supply		•												1
10015239 Lake Merced Water Level	FY2	3-32	06/1	6/03	04/30/10		4/30/24 ⁵		06/11/24		12/05/24		Q4-FY22-23	
Restoration	\$42.7	03/03/27	\$32.7	01/31/19	\$32.7	01/31/19	TBD	TBD	TBD	TBD	TBD	TBD	\$42.7	03/03/27
10015240 San	FY2	3-32	06/1	6/03	12/0	08/06	10/1	9/10	03/1	1/16	08/2	2/17	Q4-FY	/22-23
Francisco Groundwater Supply	\$66.5	06/30/22	\$39.8	02/27/14	\$49.8	09/08/14	\$49.8	09/08/14	\$66.5	06/25/18	\$66.5	06/25/18	\$66.9	12/31/24
10015242 San	FY2	3-32	03/0	03/03/03		05/15/09		08/14	06/2	29/16	10/1	7/17	Q4-FY	(22-23
Francisco Westside Recycled Water	\$213.3	04/06/23	\$201.3	04/18/08	\$149.6	09/25/13	\$186.2	12/18/19	\$186.2	12/18/19	\$186.2	12/18/19	\$213.3	05/20/26

Footnotes

- 1. These columns represent forecast project cost and project completion date at the time of award of construction contract (or Award for CM/GC construction work).
- 2. Potable Emergency Firefighting Water System: This project will fund construction phase of PEFWS pipelines in the next several years.
- 3. Town of Sunol first Design milestone is 65%.
- 4. Local Water Conveyance/Distribution System: This is a Renew and Replacement Program where the corresponding CIP budget and forecast completion date are updated every 2 years during the CIP budget update cycle.
- 5. Lake Merced Water Level Restoration: 35% Design in table is the date for 35% & 65% combined in P6.

All Costs are shown in million.

		cent CIP d Budget	Project	nitiation	CI	ER	35% [Design	95% [)esign	Awarded C	onstruction ¹	Curren	t Status
Project Name	Approved Budget	Approved Completion	Forecast Cost	Forecast Completion	Forecast Cost	Forecast Completion	Forecast Cost	Forecast Completion	Forecast Cost	Forecast Completion	Forecast Cost	Forecast Completion	Forecast Cost	Forecast Completion
	а	b	С	d	е	f	g	h	i	j	k	ı	m	n
Local Tank/Reservoir	Improvemen	ts												
10015223 College	FY23-32		01/2	4/13	10/1	4/16	12/1	5/16	02/1	5/19	06/0	08/21	Q4-FY	Y22-23
Hill Reservoir Outlet ²	\$19.30	04/24/24	\$16.30	09/28/21	\$16.30	09/28/21	\$16.30	09/28/21	\$16.30	09/28/21	\$19.30	01/29/24	\$25.8	04/04/25
Pump Stations														
10015231 Harding	FY2	3-32	07/0	6/21	08/1	8/23	01/2	23/24	08/2	3/24	03/2	25/25	Q4-F	Y22-23
Park PS	\$6.50	04/03/26	\$6.50	04/03/26	TBD	TBD	TBD	TBD	TBD	TBD	TBD	TBD	\$6.7	11/30/26
Buildings and Groun	ds													
10037249 New CDD	FY2	3-32	02/01/20		08/31/21		12/3	30/21	03/2	8/25	06/2	8/22 ⁵	Q4-F	Y22-23
Headquarters	\$393.60	06/28/28	\$350.20	06/28/28	\$393.60	06/28/28	\$393.60	06/28/28	TBD	TBD	\$393.60	06/28/28	\$393.6	05/31/29
Emergency Firefighti	ng Water Sys	tem												
EFWSPL EFWS	FY2	3-32	04/0	1/11	Var	ious	Var	ious	Var	ious	Var	ious	Q4-FY	Y22-23
Pipelines ³	\$205.3	12/29/28	\$31.6	09/29/17	N/A	N/A	N/A	N/A	N/A	N/A	N/A	N/A	\$205.3	12/29/28
EFWSPPS EFWS	FY2	3-32	04/0	04/01/11		ious	Var	ious	Var	ious	Var	ious	Q4-FY	Y22-23
Pump Stations ⁴	\$45.2	12/29/28	\$17.5	09/26/16	N/A	N/A	N/A	N/A	N/A	N/A	N/A	N/A	\$45.2	12/29/28

Footnotes

- 1. These columns represent forecast project cost and project completion date at the time of award of construction contract (or Award for CM/GC construction work).
- 2. College Hill Reservoir Outlet: Planning through 65% Design was achieved under a different program in Local Water Conveyance/Distribution System.
- 3. EFWS Pipelines: EFWS Pipelines include multiple projects.
- 4. EFWS Pump Stations: EFWS Pump Stations include multiple projects.
- 5. This represents Forecasted project cost and project completion date at the time of award of CM/GC contract during Pre-Construction

6. PROJECT PERFORMANCE SUMMARY*

All costs are shown in \$1,000s

Project Name	Active Phase (a)	CIP Approved Budget (b)	Current Approved Budget (c)	Current Forecast Cost (d)	Expenditures to Date (e)	Cost Variance (f=c-d)	% Cost Changes (g=f/c)	CIP Completion Date (h)	Approved Completion Date (i)	Forecast Completion Date (j)	Schedule Variance (Days) (k=i-j)
	(**)	(+)	(++)			(+++)	(+++)	(+)	(++)		(+++)
Water Transmissi	on										
10033816 Potable Emergency Firefighting Water System	PL	\$55,000	\$55,000	\$55,000	\$821	\$0	0%	06/30/28	06/30/28	06/30/29	(365)
10033818 Town of Sunol Pipeline	DS	\$6,663	\$6,663	\$8,013	\$3,367	(\$1,351)	(20%)	04/04/25	04/04/25	05/30/25	(56)
19063 Local Water Conveyance/ Distribution System	MP	\$1,211,536	\$1,211,536	\$901,496	\$476,235	\$310,040	26%	06/30/32	06/30/32	06/30/33	(365)
Local Water Supp	oly										
10015239 Lake Merced Water Level Restoration	DS	\$42,668	\$42,668	\$42,668	\$4,897	\$0	0%	03/03/27	03/03/27	03/03/27	0
10015242 San Francisco Westside Recycled Water	CN	\$213,316	\$213,316	\$213,316	\$197,208	\$0	0%	04/06/23	04/06/23	05/20/26	(1,140)

* Does not include projects in closeout, completed, not initiated,on hold, deleted projects, and projects combined with other projects.

** Phase Status Lege	nd	
PL Planning	DS Design	
BA Bid & Award	CN Construction	MP Multiple-Phase

Footnotes:

- (+) CIP Approved Budget and Project Completion Date: The budget and schedule approved as part of 10-year CIP for FY23-32.
- (++) Current Approved Budget and Schedule: The budget and schedule approved as part of 10-year CIP for FY23-32, plus any additional budget and schedule changes approved by the Commission as part of construction contract award.
- (+++) Negative number reflects cost overrun (or schedule delay) and positive number reflects cost underrun (or ahead of schedule). Projects with a forecasted cost overrun greater than 10%, or forecasted delay of greater than 6 months or 10%, will be highlighted in grey.

Project Name	Active Phase (a)	CIP Approved Budget (b)	Current Approved Budget (c)	Current Forecast Cost (d)	Expenditures to Date (e)	Cost Variance (f=c-d)	% Cost Changes (g=f/c)	CIP Completion Date (h)	Approved Completion Date (i)	Forecast Completion Date (j)	Schedule Variance (Days) (k=i-j)
	(**)	(+)	(++)			(+++)	(+++)	(+)	(++)		(+++)
Local Tanks/Rese	rvoir Imp	rovements									
10015223 College Hill Reservoir Outlet	CN	\$19,283	\$19,283	\$25,783	\$11,933	(\$6,500)	(34%)	04/24/24	04/24/24	04/04/25	(345)
Pump Stations											
10015231 Harding Park PS	PL	\$6,527	\$6,527	\$6,717	\$615	(\$190)	(3%)	04/03/26	04/03/26	11/30/26	(241)
Buildings and Gro	ounds										
10037249 New CDD Headquarters	DS	\$393,601	\$393,601	\$393,601	\$5,674	\$0	0%	06/28/28	06/28/28	05/31/29	(337)
Emergency Firefig	ghting Wa	nter System									
EFWS PL - EFWS Pipelines	MP	\$205,263	\$205,263	\$205,263	\$57,980	\$0	0%	12/29/28	12/29/28	12/29/28	0
EFWS PS - EFWS Pump Station	MP	\$45,245	\$45,245	\$48,922	\$48,922	(\$3,677)	(8%)	12/29/28	12/29/28	12/29/28	0

** Phase Status Legend PL Planning DS Design BA Bid & Award CN Construction MP Multiple-Phase

Footnotes:

- (+) CIP Approved Budget and Project Completion Date: The budget and schedule approved as part of 10-year CIP for FY23-32.
- (++) Current Approved Budget and Schedule: The budget and schedule approved as part of 10-year CIP for FY23-32, plus any additional budget and schedule changes approved by the Commission as part of construction contract award.
- (+++) Negative number reflects cost overrun (or schedule delay) and positive number reflects cost underrun (or ahead of schedule). Projects with a forecasted cost overrun greater than 10%, or forecasted delay of greater than 6 months or 10%, will be highlighted in grey.

^{*} Does not include projects in closeout, completed, not initiated,on hold, deleted projects, and projects combined with other projects.

7. PROJECT STATUS REPORT

10033816 - Potable Emergency Firefighting Water System

Project Description: This project provides funding for the design and construction of about 2 to 3 miles of large diameter earthquake resistant pipeline to improve the fire water and potable supply reliability in the western area of San Francisco, particularly in the Sunset and Richmond Districts. This project is part of a larger effort to construct approximately 14 miles of the Potable Emergency Firefighting Water System (PEFWS), which also includes two planned pump stations. Current funding will fund the aforementioned 2 to 3 miles of pipeline and design work for a Lake Merced Pump Station. The pipeline will be designed as a potable AWSS pipeline, meaning it will convey low pressure potable water with connections to the distribution system during normal operations but can be isolated with motorized valves and operate under high pressure for firefighting after a major seismic event or emergency conditions by activating associated pumps. This funding will provide planning and design through FY 22-23 with construction funding in FY24 and 25. Additional funding will be provided by existing Earthquake Safety & Emergency Response (ESER) general obligation bond funds, with additional funding possibly approved in the March 2020 ESER referendum. The total Local Water funding commitment to this project is \$55M with \$12M carryover from FY 18-19 and FY19-20 budgets.



Key Milestones	Environmental Approval	Bid Advertisement	Construction NTP	Construction Final Completion
Current Forecast	08/12/19 A	N/A	TBD	12/29/28

Progress and Status:

Funds from this project will be applied during the construction phase of Potable Emergency Firefighting Water System (PEFWS) pipelines in the next several years.

Issues and Challenges:

Overall project duration has increased by one year due to additional time needed to perform detailed design and construction.



Installation of a New 36-inch (36") Diameter Welded Steel Pipe (WSP) at 19th Avenue and Sloat Boulevard

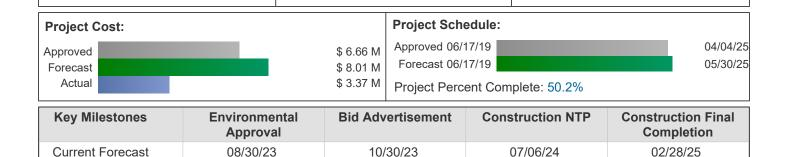
Environmental Status: Active (MND)

Program: Water Transmission

10033818 - Town of Sunol Pipeline

Project Description: Since 2000 the SFPUC has replaced the majority of the Town of Sunol pipeline system through the Town of Sunol Fire Suppression project, except for two segments. This project will complete the replacement of the last two segments of the system, by replacing sections of the pipeline that crosses the Arroyo de Laguna Creek (Creek Crossing) and under Highway 680. The upstream section of pipeline that feeds the Town of Sunol is exposed under the creek and in danger of failing under Highway 680. Pipeline failure at either location has significant consequences, since all fire and potable water in the Town of Sunol is dependent on the rehabilitation of this 12-inch diameter line. This project will reduce maintenance from pipe breaks and have less main flushing which may lower impact on operating expenses.

Project Status: Design



Progress and Status:

During this quarter, the project team learned that the Caltrans Arroyo De La Laguna Bridge Replacement project will be performing construction within the same footprint in the creek as this project. Coordination between the two projects on the environmental mitigation will be required by the permitting agencies for such issues as dewatering the creek during construction and replanting of trees following construction. Coordination between the project teams has started, but will lead to delay in advertisement of the construction contract while the teams determine how to coordinate efforts. The 95% package was being updated with coordination information from the Caltrans project, and this update is anticipated to be completed next quarter.

Issues and Challenges:

The project schedule is anticipated to increase by an additional year due to the additional coordination effort with Caltrans and environmental permitting. Although the coordination would likely not require a full year's delay, construction is constrained to the summer months since a portion of the work crosses the Sunol Glen School, which requires construction be performed only when school is not in session during summer break. The budget variance is attributable both to additional escalation costs and to a newly added permit requirement that the existing Town of Sunol Pipeline be removed from the creek. Potential changes to budget and schedule forecasts will be reported in future reports.



January Storms Further Expose Town of Sunol Pipeline and Tree Debris within the Creek

19063 - Local Water Conveyance/Distribution System

Project Description: This long-term program funds management of linear assets in San Francisco's potable water distribution system between transmission or storage and final customer service connection. The Linear Asset Management Program replaces and renews feeder and distribution mains for the 1,230 miles of pipe in San Francisco's drinking water distribution system. The FY22-23 approved budget will include the following: 1) replacement of distribution pipelines at \$4.5M per mile; 2) replacement of 1 mile with seismically reliable pipelines at \$6.0M per mile; and 3) Pipe relining at \$3M per mile.

Program: Water Transmission Project Status: Multi-Phases **Environmental Status:** Active (Various) **Project Schedule: Project Cost:** Approved 07/01/10 06/30/32 Approved \$ 1211.54 M Forecast 07/01/10 06/30/33 Forecast \$ 901.50 M Actual \$ 476.23 M Project Percent Complete: 41.5%

Key Milestones	Environmental Approval	Bid Advertisement	Construction NTP	Construction Final Completion
Current Forecast	Various	Various	Various	Various

Progress and Status:

This programmatic project includes multiple active and upcoming construction contracts (refer to Section 8 for the active construction status). The actual length placed in service for the main replacement program in FY23 totals 9 miles. Projects under construction during Q4 FY23 included the City streets of 19th Avenue, Vicente Street, Prospect Avenue, L-Taraval Segment B, Diamond Street, and Laidley Street. In addition, the Notice to Proceed for Hampshire Street project was issued on June 13.

Issues and Challenges:

The forecasted cost is less than the approved budget, and the forecasted completion date is later than the approved completion date, due to the programmatic project budget and schedule being revised for the FY24-33 10-Year CIP. The budget was reduced to meet funding availability, and the schedule was extended by one year since this is a rolling 10-year replacement program.



WD-2843, 16-inch, 12-inch and 8-Inch Ductile Iron Water Main Replacement on Diamond Street from 27th to Diamond Heights Blvd, 28th and Duncan Streets from Douglass to Noe Streets

10015239 - Lake Merced Water Level Restoration

Project Description: The project consists of the following subprojects. (1) The City of Daly City is proposing and working in coordination with the SFPUC to implement the Vista Grande Drainage Basin Improvements project to address storm related flooding in the Vista Grande Watershed Drainage Basin while providing the benefit of restoring connection to the natural watershed of Lake Merced, (2) The SFPUC is evaluating diversion of highly treated recycled water from the new Westside Recycled Water facility into Lake Merced to increase ad stabilize lake levels.

Project Status: Design Program: Local Water Supply **Environmental Status:** Active (Various) **Project Schedule: Project Cost:** Approved 06/16/03 03/03/27 Approved \$ 42.67 M Forecast 06/16/03 03/03/27 Forecast \$ 42.67 M Actual \$ 4.90 M Project Percent Complete: 22.3%

Key Milestones		Environmental Approval	Bid Advertisement	Construction NTP	Construction Final Completion
Current Forecast	Α	07/31/18 A	08/05/24	04/03/25	08/24/26
	В	11/10/16 A	N/A	N/A	N/A
	С	12/31/24	08/22/24	01/30/25	08/24/26

Progress and Status:

The project includes multiple construction contracts. (A) Vista Grande Drainage Basin Improvement managed by Daly City; (B) Lake Merced Aeration Mixing System - Phase 1 (JOC Contract); and (C) Lake Merced Recycled Water Diversion -Phase 3. Vista Grande Drainage Basin Improvement Project (Contract A): Daly City is currently working with staff at the California Coastal Commission to address concerns over construction of an outflow structure at Fort Funston. Following completion of an initial appraisal in December 2022, SFPUC's Real Estate Services (RES) is coordinating review of property that would be needed for the project. Lake Merced Recycled Water Diversion (Contract C): Preliminary design to divert recycled water from the new Westside Recycled Water Plant into Lake Merced to manage lake levels continued during the quarter. SFPUC staff completed a draft evaluation of project feasibility and are currently working on an alternatives analysis to evaluate design options and provide input to the 35% design documents.

Issues and Challenges:

SFPUC staff have evaluated potential changes to lake resources as a result of updated diversion criteria being proposed by Daly City. Proposed changes will not result in any significant changes in estimated volumes of stormwater to be diverted into the Lake. The project schedule continues to be impacted by challenges with California Coastal Commission permitting and with funding acquisition by Daly City. As part of Phase III, SFPUC staff are currently evaluating options for delivery of recycled water to Lake Merced.



Looking southwest across Lake Merced from the Boathouse Docks

10015242 - San Francisco Westside Recycled Water

Project Description: This project includes all facilities to produce and deliver about 2 mgd of recycled water for irrigation use in the western end of San Francisco. The project includes a new recycled water treatment facility consisting of membrane filtration, reverse osmosis, and ultraviolet light disinfection; a 1.1 million gallon storage reservoir; distribution pumping facilities; and 5 to 6 miles of new pipelines.

Environmental Status: Completed Program: Local Water Supply **Project Status: Construction** (EIR) **Project Schedule: Project Cost:** Approved 03/03/03 04/06/23 \$ 213.32 M Approved Forecast 03/03/03 05/20/26 Forecast \$ 213.32 M Actual \$ 197.21 M Project Percent Complete: 98.5%

Key Milestones		Environmental Approval	Bid Advertisement	Construction NTP	Construction Final Completion
Current Forecast	Α	09/03/15 A	12/29/16 A	10/18/17 A	10/31/23
	В		12/19/18 A	07/01/19 A	07/24/23
	С		07/15/16 A	02/21/17 A	08/19/18 A
	D		02/25/20 A	01/25/21 A	08/24/23
	Е		09/23/24	05/21/25	11/20/25

Progress and Status:

This project includes multiple construction contracts. (A) Recycled Water Treatment Facility; (B) Pump Station and Reservoir: (C) Pipeline: (D) Irrigation System Retrofits: (E) (proposed) Primary Power for Distribution Pump Station. Treatment Facility (Contract A): The majority of construction work at the treatment facility is complete. Start-up testing was initially delayed to complete troubleshooting of the chemical feed systems. Once testing was re-started, new issues were discovered with the secondary effluent and reverse osmosis system pumps' variable frequency drives (VFDs) which did not function properly during the testing, preventing pump operation. Start-up testing was therefore placed on- hold again. The VFDs are currently being evaluated by the manufacturer. (Contract B): The start-up test plan was approved, and testing commenced. Equipment functional testing and 5-day testing were completed. In addition, Contract B was determined to be eligible for retail PG&E service, so the project will submit a new application for power service directly with PG&E. The timeline for full energization has not yet been established. Pipeline (Contract C) is complete. Irrigation System Retrofit (Contract D): Installation of Recycled Water signage in Golden Gate Park continued. Punchlist walkthrough of the retrofit work continued. The Irrigation System Operations Plan and Standard Operating Procedures (for recycled water use) for Golden Gate Park was completed. The Notice of Applicability for Enrollment in the State Water Resources Control Board Water Reclamation Requirements for Recycled Water Use, Order WQ 2016-0068-DDW, was issued for the SFPUC Recycled Water Program.



Exterior of Buildings 580 and 581

Issues and Challenges:

The schedule of the Westside Project has been increased for several reasons. In the previous quarter, it was assumed that primary power service for Contract B would be required, thus pushing this work into a new future Contract E. While this quarter's approval of retail power service will decrease the schedule variance, Contract E is still proposed to address required power modifications. An application for the new service was submitted during the quarter, but the timeline for energization is not yet known. Other delays to the project have occurred. The Treatment Facility (Contract A) is delayed due to supply-chain issues related to COVID-19, slow progress in the commissioning process, and delays in finalizing the start-up test plan. In addition, the full-scale operation of the treatment facility may be delayed due to an overall shortage of PG&E power capacity at Oceanside Plant.

10015223 - College Hill Reservoir Outlet

Project Description: This project provides funding for the design and construction of the College Hill Reservoir Outlet Structure and Pipeline Upgrade Project to address seismic, water quality, electrical, structural, and other deficiencies. This project includes installation of a new control valve vault; replacement of reservoir inlet and outlet piping; replacement of reservoir transmission pipelines up to Cortland Avenue; reservoir roof replacement; and miscellaneous piping, security, site access, electrical, instrumentation, and water quality improvements.

Program: Local Tanks/Reservoir **Environmental Status: Completed (Cat Project Status:** Construction mprovements **Project Schedule: Project Cost:** Approved 01/24/13 04/24/24 Approved \$ 19.28 M Forecast 01/24/13 04/04/25 Forecast \$ 25.78 M Actual \$ 11.93 M Project Percent Complete: 42.5%


Key Milestones	Environmental Approval	Bid Advertisement	Construction NTP	Construction Final Completion
Current Forecast	11/20/19 A	02/24/21 A	09/27/21 A	09/30/24

Progress and Status:

During the quarter the contractor completed the following: installation of structural backfill around the new valve control vault; 24-inch and 36- inch diameter pipeline through-wall connections at the control vault; 24-inch and 36-inch diameter welded steel pipe sections inside the control vault, including spacers for gate valves; a concrete manhole for access to the 24-inch diameter pipe flowmeter and the air relief valve; an outlet sampling station; a 16-inch diameter inlet pipeline replacement; 12-inch diameter high density polyethylene sewer pipe along the access road; and manholes adjacent to the valve control vault. Upcoming work for next quarter includes demolition of the existing roof and roof substructure, installation of a new roof substructure, and factory testing of 24-inch and 36-inch motorized actuators and associated gate valves.

Issues and Challenges:

Manufacturing delays with the gate and butterfly valves and associated motorized actuators has resulted in the contractor resequencing portions of the work in order to minimize any potential schedule impacts. Pacific Gas and Electric has not provided the new electric service necessary for the motorized actuators, water quality sampling equipment, and controls equipment due to an unresolved dispute with SFPUC over a rate tariff. The delayed electrical service will impact the schedule for field testing of the new equipment and for returning the reservoir to service if SFPUC and PG&E are not able to resolve the rate tariff issue by September 2023.



Inside of Valve Vault with recently installed Valve Manifold Piping

10015231 - Harding Park PS

Project Description: This project funds long term improvements to the Harding Park Pump Station to increase reliability and correct conditions that have led to the premature corrosion and failure of critical components. The current design places the pumping facility on top of the recycled water reservoir leading to high humidity levels within the facility. This project will seal the reservoir from the pump room, improve the HVAC system for humidity control, and relocate critical electrical panel and components out of the pump room. The project will also modify the current electrical feed to allow for the safe maintenance of the water pump electrical components while leaving the buildings lighting and auxiliary loads powered.



Key Milestones	Environmental Approval	Bid Advertisement	Construction NTP	Construction Final Completion
Current Forecast	12/14/23	09/30/24	06/02/25	06/01/26

Progress and Status:

The alternatives analysis was completed and presented to the Technical Steering Committee (TSC). The selected alternative is a new electrical building with conditioned air to address moisture issues that will house new variable frequency drives, panelboard, and other related pump station improvements. The project is moving forward with conceptual engineering for the selected alternative.

Issues and Challenges:

The schedule and budget variances are both due to additional time and resources needed to complete planning phase work.



Rendering of Electrical Equipment Enclosure Alternative

10037249 - New CDD Headquarters

Project Description: The City Distribution Division (CDD) Headquarters, currently located at 1990 Newcomb Avenue, San Francisco, was constructed in 1962. The majority of CDD's staff are located at Newcomb (approx. 260 people). Existing facilities include administrative offices, warehouse, shops, materials and equipment storage and vehicle fleet. CDD oversees the retail water distribution system with the City and County of San Francisco, responsible for the physical infrastructure of San Francisco's potable, auxiliary water system, groundwater, and recycled water systems. CDD's responsibilities include 24/7 emergency response to water main breaks and two-alarm or larger fires in addition to day-to-day operations and maintenance of over 1,250 miles of water main, 12 reservoirs, 9 pump stations, 7 hydro pneumatic stations, 6 tanks, the water meter program serving over 176,000 customers, and maintaining CDD's physical plant, equipment and vehicles and over 1,100 acres of grounds throughout the City.



Key Milestones	Environmental Approval	Bid Advertisement	Construction NTP	Construction Final Completion
Current Forecast	01/12/24	06/18/21 A	10/01/24	11/30/28

Progress and Status:

The Notice of Award for PRO.0264, New CDD Campus at 2000 Marin Design Services, was issued on April 12. The Notice to Proceed for the Design Development task order was issued on May 3. The Design Development phase is underway.

Issues and Challenges:

Delays in contracting design services have resulted in a schedule variance of 11 months.



Aerial Rendering of Campus

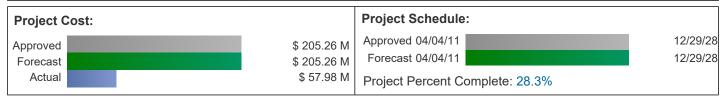
EFWS PL - EFWS Pipelines

Project Description: These projects include construction of various pipelines using ESER bond funds.

Program: Emergency Firefighting Water System

Project Status: Multi-Phases

Environmental Status: Completed (Various)



Key Milestones	Environmental Approval	Bid Advertisement	Construction NTP	Construction Final Completion
Current Forecast	Various	Various	Various	Various

Progress and Status:

19th Avenue Pipeline: Construction continued; construction completion anticipated in July 2023. Clarendon Supply: Construction continued; construction completion anticipated in November 2023. This construction completion date has been extended due to material delivery delay and additional time needed to coordinate testing and commissioning with City Distribution Division (CDD). Fireboat Manifolds: Planning for new pipelines and fireboat manifolds near Fort Mason Pier 2 and Pier 35.5 is underway. Potable Emergency Firefighting Water System Pipeline: The Conceptual Engineering Report (CER) is anticipated to be finalized in the next quarter. Design continued. Vicente Potable EFWS Pipeline: Construction continued; construction completion is expected in July 2024.

Issues and Challenges:

None at this time.



Installing Valve at the Clarendon Supply Project

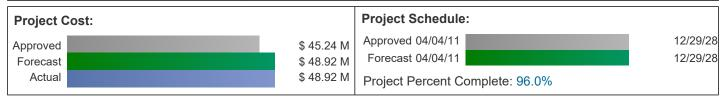
EFWS PS - EFWS Pump Station

Project Description: These projects include construction of various pump stations using ESER bond funds.

Program: Emergency Firefighting Water System

Project Status: Multi-Phases

Environmental Status: Completed (Various)



Key Milestones	Environmental Approval	Bid Advertisement	Construction NTP	Construction Final Completion
Current Forecast	Various	Various	Various	Various

Progress and Status:

Pump Station #2: Construction substantial completion was reached on May 9. The team is currently working on close out documentation. PEFWS PS - Lake Merced: Planning continues.

Issues and Challenges:

Subproject Pumping Station No.2 exceeded its baseline budget due to project delays, redesign, and required installation of a new fire suppression system. Earthquake Safety and Emergency Response (ESER) bond funds are available to cover these costs. The overall project will be rebaselined to reflect available funding from ESER Bonds in the next fiscal year.



EFWS Pump Station No. 2

8. ON-GOING CONSTRUCTION*

Construction		Schedule		Bud	lget		iance I - Forecast)	Percent
Contract	NTP Date	Approved Construction Final Completion**	Current Forecasted Construction Final Completion	Approved Contract Cost	Current Forecasted Cost**	Schedule (Cal Days)	Cost	Complete
Water Transmission								
19063 - PROSPECT/CORTLAND/FAIR AVE - (WD-2718)	01/03/22	11/23/23	11/23/23	\$5,939,459	\$6,494,459	0	(\$555,000)	70.4%
19063 - 19TH AVE/VICENTE/LINCOLN - (WD-2775)	10/19/20	06/14/23	12/30/23	\$6,665,411	\$7,778,411	(199)	(\$1,113,000)	45.0%
19063 - VICENTE 19TH TO 25TH AVE - (WD-2806)	07/26/21	04/07/24	12/03/23	\$6,267,815	\$6,458,657	126	(\$190,842)	78.1%
19063 - Diamond street (27th to Diamond Heights) - (WD-2843)	07/25/22	05/17/24	05/17/24	\$9,096,593	\$9,111,993	0	(\$15,400)	39.7%
19063 - Laidley Street from Harper to Castro Streets - (WD-2847)	03/06/23	11/23/24	11/23/24	\$5,800,618	\$6,282,018	0	(\$481,400)	17.4%
19063 - L-TARAVAL SEGMENT B - (WD-2859R)	12/02/21	09/17/24	09/17/24	\$12,057,248	\$12,158,248	0	(\$101,000)	18.8%
Local Water Supply								
10015242 - Westside Recycled Water Treatment Facility - (WD-2776)	10/16/17	07/29/22	10/31/23	\$94,637,405	\$94,637,405	(459)	\$0	97.7%
10015242 - SFWRW Pump Station and Reservoir - (WD-2797)	03/08/21	06/30/22	07/24/23	\$18,413,260	\$18,413,260	(389)	\$0	98.7%
10015242 - Westside Recycled Irrigation Retrofits and Improvements - (WD-2852R)	01/25/21	07/29/22	08/28/23	\$2,517,778	\$2,517,778	(395)	\$0	89.5%
Local Tanks/Reservoir Improvements								
10015223 - College Hill/Prospect/Santa Maria - (WD-2717)	09/27/21	09/30/24	09/30/24	\$18,730,497	\$18,730,497	0	\$0	41.4%
Emergency Firefighting Water System								

Note: * This table reflects Active Construction Contracts with an original contract amount greater than \$1M.

^{**} The Forecasted Cost includes all approved, pending, and potential change orders; and Final Completion includes all approved, pending, and potential change orders, and trends.

Construction		Schedule		Buc	lget		ance - Forecast)	Percent
Contract	NTP Date	Approved Construction Final Completion**	Current Forecasted Construction Final Completion	Approved Contract Cost	Current Forecasted Cost**	Schedule (Cal Days)	Cost	Complete
10029709/10030778 - Pump Station # 2 - (WD-2687R)	12/12/17	11/16/22	09/30/23	\$21,597,070	\$21,597,070	(318)	\$0	99.0%
10029724/10029695 - Clarendon Supply - (WD-2861)	02/01/21	07/29/22	07/31/23	\$2,954,292	\$2,974,292	(367)	(\$20,000)	75.0%

	Approved	Current	Variance		
	Contract Cost	Forecast Cost	Cost	Percent	
Program Total for On- Going Construction	\$204,677,446	\$207,154,088	(\$2,476,642)	(1.2%)	

Note: * This table reflects Active Construction Contracts with an original contract amount greater than \$1M.

^{**} The Forecasted Cost includes all approved, pending, and potential change orders; and Final Completion includes all approved, pending, and potential change orders, and trends.

9. PROJECTS IN CLOSEOUT

Project Title	Current Approved Construction Phase Completion	Actual Construction Phase Completion	Current Approved Construction Phase Budget	Construction Phase Expenditures To Date
Local Water Supply				
10015240 - San Francisco Groundwater Supply	12/31/21	02/23/23	\$40,724,180	\$40,494,110
TOTAL			\$40,724,180	\$40,494,110

10. COMPLETED PROJECTS

There are no completed projects.

APPENDICES

- **A PROJECT DESCRIPTIONS**
- **B APPROVED PROJECT-LEVEL SCHEDULE**
- C LIST OF ACRONYMS

Q4-FY2022-2023 (04)	/01/23 - 06/30/23
---------------------	-------------------

This page is intentionally left blank

APPENDIX A. PROJECT DESCRIPTION

WATER REGIONAL

Water Treatment

10033123 SVWTP Ozone (CUW27202)

In recent years, SFPUC's Sunol Valley Water Treatment Plant (SVWTP) has experienced more frequent taste and odor (T&O) events from seasonal algal blooms than had occurred historically. This project's objective is to install ozone treatment facilities as a long-term solution to control T&O events encountered in the raw water supply from both the San Antonio and Calaveras Reservoir sources. This project will improve the reliability to meet water quality goals especially during warm months and during Hetch Hetchy shutdowns. The scope of this project is to install a raw water ozonation system at SVWTP including the following major components: • 10-inch through 66-inch diameter piping, elbows and valves • Concrete valve vaults • Ozone Generator Building (approx. 10,000 sq. ft. concrete structure) • Electrical Building (approx. 1250 sq. ft. concrete structure) • Loop Cooling Water Systems (approx. 375 sq. ft. concrete pad, skid system, pumps, valves, piping) • Cryogenic Oxygen Tank Systems (approx. 2300 sq. ft. foundation, liquid oxygen system equipment, stainless steel piping, valves, fittings and controls) • Liquid Oxygen Vaporizer Systems (equipment, piping, valves, fittings and controls) • Ozone Generators (generators, piping, valves, fittings and controls) • Ozone Injector Systems (approx. 3200 sq. ft. concrete structure, stainless steel injector units and piping, quenching chemical injection system, 66-inch diameter piping and manifold, valves, pumps and controls) • Ozone Contact Basin (approx. 12,000 sq. ft. concrete structure) • Ozone Destruct Systems (equipment, piping, valves, fittings and controls) • Pre-chloramination Facilities for Bromate Control • Instrumentation & Controls • Shop Space • Solar Panels; Standby Power Systems; High Voltage & Low Voltage Electrical Eq. & Distribution Systems • Minor Calaveras Substation Upgrades to support the Ozone facility power needs • Underground Utilities; Site Improvements.

10015064 SVWTP Short Term Improvements

The primary objective of the SVWTP Short Term Improvements project is to improve regional delivery reliability by addressing various conditions and deficiencies of the Sunol Valley Water Treatment Plant (SVWTP). Upgrades were identified through condition assessments and operations staff observations, review of level of service, subsequent feasibility studies, and alternative analyses. The construction scope of work will include the following: • Structural and HVAC improvements at the Administration Building. • Water Quality Lab remodel at the Administration Building including cabinet, countertop, sink, plumbing and flooring replacement and mold remediation work. • Repair concrete spalling in the sedimentation basins. • Upgrade wash water tank and access system and install valve actuator. • Upgrade sludge system piping, valves, and monitoring system. • Upgrade chemical piping system. • Remediate leakage at expansion joint around settled water pipes from sedimentation basin. • Replace flocculator variable frequency drives (VFDs) for the flocculation basins. • Replace leaking wash water drain valves. • Replace corroded air scour piping and chlorine contact tank piping. • Install new flowmeters for the wash water backwash system and chlorine contact tank. • Install new fixed washdown system at sedimentation basin. • Install new lighting and plant intercom and paging systems. • Install new server room fire suppression system. • Install plate settler washdown piping system.

10037628 SVWTP Polymer Feed Facility

At the Sunol Valley Water Treatment Plant (SVWTP), the new flocculation/sedimentation basin built in 2013 as well as the other 4 existing basins that are each rated at a capacity of 40 million gallons per day (mgd) were not able to achieve their capacity under all operating and water quality scenarios. A basin optimization plan was prepared to address the performance; it recommended adding a flocculant aid

polymer system. The project will build a polymer feed facility that will serve all five sedimentation basins to optimize plant water production. The funding for the project is provided under WECIP and WSIP. The WSIP funding for this project, \$2.19M, is included with other Sunol Valley closeout projects and was completed in the Planning phase and a portion of the Design phase. The remaining funding for the project is provided under Water Enterprise 10-year CIP, \$19,046,104. The scope of this project includes installation of a new polymer feed facility for SVWTP Basins 1 through 5. The flocculant aid polymer system will consist of the following: • Polymer Feed Building with polymer totes and tote storage area. • Polymer blending units. • Batch tanks. • Tank and tote mixers. • Batch tanks polymer transfer pump. • Polymer feed pumps. • Piping and valving. • Site improvements.

10037349 HTWTP Filter Underdrain Replacement

Over twenty projects have been identified to improve the performance and reliability of the Harry Tracy Water Treatment Plant (HTWTP). However, underdrains in two filters in a bank of six have failed since 2019 and replacement of the underdrains is being prioritized to restore the plant's treatment capacity and reliability. The remaining projects will be deferred to future CIP Planning. The scope of work includes the following: • Remove and dispose existing filter media and provide new filter media, • Procure and install new stainless steel filter underdrains for 6 filters, • Modify air distribution piping beneath filter underdrains, • Clean and recoat main air distribution piping, • Demolition work, and • Concrete work.

10037350 Regional Groundwater Treatment Improvement

The purpose of this project is to improve the performance of the Regional Groundwater Wells and treatment systems in the South Westside Basin for reliable use during dry years. In normal and wet years, the SFPUC will supply treated surface water to Daly City, San Bruno, and Cal Water to be used in place of their typical groundwater supply, thereby increasing the volume of groundwater in storage that can be pumped as supplemental water in dry years. This project will address emerging well water quality issues that require treatment, will provide additional reliability for treatment systems at the wells, and will evaluate the potential for a consolidated treatment facility (through Alternatives Analysis only). If a centralized treatment alternative is selected, the estimated project cost could potentially be \$250 million, which includes construction of approximately 14 miles of 8" to 24" diameter pipeline, a pump station, storage tanks, treatment facilities, and other ancillary facilities. This project will build auxiliary water treatment facilities as well as other enhancements to increase the reliability and efficiency for maintenance and operation of the well stations. While an evaluation for providing centralized treatment is included in the project, the current budget only includes design and construction of facilities at individual well sites, including the following: • Install ammonia analyzer (1 site) • Construct manganese enclosure (2 sites) • Construct building, filtration and ammonia analyzer (1 site) • Upsize pedestal & tank for 2-week storage for sodium hydroxide (5 sites) • Upsize pedestal & tank for 2-week storage for liquid ammonium sulfate (7 sites) • Upsize pedestal and tank for 2-week storage for sodium hypochlorite (1 site) • Install detention (contact) tank to address high levels of ammonia w/o enclosure (1 site) • Upsize pedestal, tank and overall chemical system for change in chemical concentration from 50% to 25% concentration (5 sites) • Install chlorine detention (contact) tank to address high levels of ammonia • Install venturi meter or mag meter with dismantling joint inside concrete vault (6 sites) • Remove bucket elevator for sodium fluoride (7 sites) Study to compare liquid vs powder fluoride
 Study reverse flow (lockout study for minimum shutdown time) • Reimburse Cal Water for supporting the project design & construction for SSF Main well.

10038328 SVWTP Long Term Improvements

The primary objective of the SVWTP Long Term Improvements project is to improve regional delivery reliability by addressing various conditions and deficiencies of the Sunol Valley Water Treatment Plant (SVWTP). Upgrades were identified through condition assessments and operations staff observations,

review of level of service, subsequent feasibility studies, and alternative analyses. The construction scope of work will include the following: • Emergency Eyewash station installation at chlorine contact tank. • Repair bird netting deficiencies at Flocculation/Sedimentation Basins and filters. • Install new bird netting for fluoride storage and chemical delivery dock; • Replace Main Switchboards 1 and 2, remove ATS-1, ATS-2 and ATS-3 and incorporate functionality into new switchgear. • Add redundant 2MW standby generator with active particulate air filters. • Replace all GE Power Circuit Breakers (not all are ARC flash rated). • Repair concrete pad and coating at Caustic Tank farm. • Cat-C polymer feed system reconfiguration. • Install wash water pumps soft starter system. • Install air monitors for aqua ammonia tanks. • Roadway and site improvements.

Water Transmission

10034578 CSPL2 Reach 5 Lining Replacement

Crystal Springs Pipeline No. 2 (CSPL2) runs from Crystal Springs Pump Station to University Mound Reservoir. It delivers potable and emergency water supply to San Francisco and to several cities along the Peninsula. Reach 5 of CSPL2, 60" in diameter, from Millbrae Yard to Baden Pump Station (approximately 3.8 miles) in the cities of South San Francisco and San Bruno is over 80 years old and has extensive lining failures.

This project would replace approximately 3.8 miles of coal tar lining with cement mortar lining (CML), upgrade 34 appurtenances to meet current standards, and improve access and shutdown flexibility for maintenance by installing 5 manway structures and one 60" diameter valve on CSPL2 and one 48" diameter valve on San Andreas Pipeline No. 1 (SAPL1) near Baden Pump Station. In addition, a recent corrosion investigation found a segment of the CSPL2 to be severely corroded across from the Baden Pump Station due to a gas pipeline crossing and will need to be replaced. Since the Sunset Supply Pipeline, San Andreas Pipeline No. 2, and San Andreas Pipeline No. 3, run parallel to the CSPL2 and are crossed by the gas pipeline, a corrosion investigation will be performed to determine if corrosion has occurred on these pipelines and if any repairs are needed. The scope of work includes the following: • Complete removal of coal tar lining • Installation of cement mortar lining • Installation of manway structures • Procurement and installation of isolation valves • Upgrade of appurtenances such as blow-offs, air release valves, etc. to meet current standards • Replacement of pipeline segments • Traffic control • Pavement restoration work.

10035029 As-Needed Pipeline Repairs

Water Supply and Treatment Division's (WSTD) maintenance and inspection program inspects the regional pipeline system on an ongoing basis. However, when repairs are identified to be needed following inspections and when emergency repairs are needed, a contractor is not readily available to perform the repairs. This project will increase system reliability by reducing the duration and number of outages since a prequalified, as-needed contractor will be available to complete repairs immediately following inspections or in emergencies. This project will repair/replace regional pipeline segments that will be inspected over the next five years, in addition to any emergency repairs that may be needed. The initial construction contract will be 3 years and combined with Project 10036840, BDPL1-4 Lining Repair to provide a sufficient guaranteed scope. Subsequent construction contract(s) will be issued to parallel WSTD's inspection program. The scope of work for the initial construction contract is as follows: • Pipeline replacement by open trench • Pipeline repair work • Protecting sensitive (wetland and creek) areas • Protecting utilities and infrastructure • Traffic control • Site/vegetation restoration • Paving restoration • Dewatering and providing temporary safe entry.

10036839 BDPL4 PCCP Repair

Historically, when pre-stressed concrete cylinder pipe (PCCP) fails due to breaks in the spirally wound

wire, the high-pressure failure can have catastrophic consequences. Some segments of the Regional Water System are constructed of PCCP. From recent inspections of Bay Division Pipeline No. 4 (BDPL4) Segment D, constructed of PCCP, a large number of wire breaks and circumferential cracks were found in the last 1.25 miles of pipeline that parallels Edgewood Road in Redwood City. In addition, several leaks have surfaced at circumferential cracks and where the pipeline transitions from PCCP to steel. Segments where wire breaks are concentrated will need to be repaired/replaced to prevent catastrophic failure and circumferential cracks and leaks will also be repaired. The first phase of this project will be to repair segments where there are high concentrations of wire breaks, wide circumferential cracks and active leaks. This first phase will include planning, design and construction of repairs. The second phase of the project will be to address the remaining 1.25 miles of pipeline, which includes planning, design and partial encumbrance of a construction contract. The project budget will be reevaluated following completion of the Alternatives Analysis for the second phase. The first construction contract will increase system reliability by rehabilitating approximately 650 feet of 84-inch diameter BDPL4 PCCP in Redwood City and includes the following work: • Excavation, shoring, backfilling, and compaction • Demolition of PCCP • Replacement of approximately 530 feet of pipeline by open trench • Slip lining approximately 120 feet of pipeline • Protecting sensitive (wetland and creek) areas and utilities/infrastructure • Traffic control and Site/vegetation and paving restoration.

10036840 BDPL 1-4 Lining Repair

Water Supply and Treatment Division's (WSTD) ongoing pipeline inspection program has identified segments of the BDPL 1-4 and other regional pipelines that require lining repairs. In addition, this project will retain an as-needed contractor to repair linings identified to be deficient by WSTD over the next 5-years. This project will repair the lining in segments of the BDPL 1-4 and other regional pipelines over the next 5 years. The initial construction contract for this project will be 3 years and combined with Project 10035029, As-Needed Pipeline Repair to provide a sufficient guaranteed scope. Subsequent construction contract(s) will be issued to parallel WSTD's inspection program. The scope of work entails the following: • Cement mortar lining (CML) repair including removal, handling and disposal of existing coal tar lining • Dielectric lining repair • Dewatering and providing temporary safe entry measures, such as line stops, blind flanging, roll out spool pieces, welding bulkheads, etc.

10015071 Corrosion Control

This project will implement the corrosion protection and control program as recommended in the Corrosion Control Master Plan completed in August 2010. Sites identified with the worst levels of corrosion were bundled up in the master plan in three phases. Each phase will take several years to implementation. The scope for all phases will be similar, but the number of sites will vary at each phase. Phase 1 construction work for ten sites was completed and accepted on August 27, 2019. Phase 2 has eleven sites and is currently in the design phase. Phase 3 is anticipated to include up to twenty sites depending on the funding.

This project description is for all three phases. Scope of work includes the following: • Furnish and install cathodic protection (CP) systems. • Install rectifiers and a nodes at a depth of a pproximately 3 00 feet • Install testing station for pipelines. • Install specialized galvanic and impressed current CP systems • Install remote monitoring units. • Install isolation protection systems. • Install transformers/switchgears under Phase 3 only.

10015076 San Antonio Pump Station MCC Upgrades

The San Antonio Pump Station (SAPS) is one of the key facilities in the Sunol Valley and was constructed in 1965 and modified in 1990. The existing motor control centers (MCC) MCC-A, MCC-B, and MCC-C have been in service since the 1960's and they are approaching the end of their useful life. In order to maintain

reliable operation at SAPS, the existing MCCs are being replaced and facility walls are being seismically retrofitted. In order to accommodate the retrofit work, the communications system is being relocated to an adjacent room and the HVAC will be replaced in affected rooms. In addition, a new propane generator will replace the existing diesel generator to serve as reliable backup power to the facility. The scope of work or construction will include the following: •Replace existing diesel generator with new 150KW propane generator •Install new fire suppression system •Replace existing lighting system •Replace existing HVAC system •Architectural design to accommodate clean agent fire suppression •Seismic Retrofit of walls •Replace existing MCC •Replace existing underground power and control conductors •Install new RTU with UPS •Replace existing communication system for Control and SCADA room.

10015081 CSPL2 Reaches 2 and 3 Rehabilitation

Crystal Springs Pipeline No. 2 (CSPL2) spans from Crystal Springs Pump Station to University Mound Reservoir. It delivers potable water supply to San Francisco and several cities along the Peninsula, Reaches 2 and 3 of CSPL2 in the Town of Hillsborough, unincorporated areas of San Mateo County, the City of San Mateo, and the City of Burlingame are over 80 years old and have deteriorated, with Reach 2 located on eroding slopes with difficult access and Reach 3 containing extensive lining failures. This project will relocate approximately 1.5 miles of 60-inch diameter CSPL2 (portion of Reaches 2 and 3 that traverses through steep terrain with a narrow access road) into Crystal Springs Road by removing the abandoned-in-place 48-inch diameter CSPL1, reline approximately 2.2 miles of CSPL2 (remaining portion of Reach 3) with cement mortar lining, and upgrade appurtenances to meet current standards. The scope of work includes the following: • Removal of approximately 2.2 miles coal tar lining • Installation of approximately 2.2 miles of cement mortar lining • Removal of 1.5 miles of existing CSPL1 • Pipeline installation work by open trench • Upgrade of appurtenances such as blow-offs, air release valves, etc. to meet current standards • Traffic control • Pavement restoration work.

Water Supply & Storage

10015232 Merced Manor Reservoir Facilities Repairs

The Merced Manor Reservoir was upgraded in 2004 to seismically strengthen and repair the roof structure and foundations. After the completion of the upgrade, spalling of concrete at various locations on the roof structure was observed over the years due to the constant temperature gradient experienced in the roof structure. The design of the seismic retrofit of Merced Manor Reservoir was done without the benefit of the lessons learned from later roof retrofits and construction at Sunset North Basin and University Mound North Basin where the effect of temperature load on the roof due to expansion and contraction was analyzed and designed to accommodate the temperature loading. The scope of this project includes performing structural analysis of the effect of temperature gradient on the existing roof structure design; developing design modifications of the roof structure to accommodate the expansion and contraction loads; and construction of the roof modifications and repair of the spalled concrete.

10036998 Turner Dam and Reservoir Improvements

Turner Dam is a 195-foot-high earth embankment dam that was completed in 1965 and impounds San Antonio Reservoir in the East Bay. The dam is regulated by the California Division of Safety of Dams (DSOD). This project is to investigate the seismic stability and hydraulic performance of the Turner Dam and San Antonio Reservoir facilities and to perform necessary upgrades identified during the Planning Phase.

10015091 Pilarcitos Dam Improvements

The Pilarcitos Dam is an earthen embankment dam that was built in 1866 and raised in 1874; it is the

SFPUC's oldest dam regulated by the California Division of Safety of Dams (DSOD). This project will investigate the seismic stability and hydraulic performance of the Pilarcitos Dam and Reservoir facilities and perform necessary upgrades identified during the Planning Phase. The scope of work will be confirmed following the completion of the Condition and Needs Assessments, and Alternative Analysis for the dam and forebay outlet structure, spillway, outlet tunnel, and outlet pipeline.

10015092 San Andreas Dam Facility Improvements

The San Andreas dam is a 105 foot high earthen embankment dam that was built in 1870; it impounds San Andreas Reservoir that is the raw water source for the Harry Tracy Water Treatment Plant, and it is regulated by the California Division of Safety of Dams (DSOD). This project will investigate the seismic stability and hydraulic performance of the San Andreas Dam and Reservoir facilities and perform necessary upgrades identified during the Planning Phase. The objectives are to perform Condition and Needs Assessments and Alternatives Analyses of the dam, spillway, emergency outlet, and ancillary facilities; to develop retrofit options if required; and to implement the selected alternatives.

Watershed & Lands Management

10015110 EBRPD WATER SYSTEM

As a mitigation for the Calaveras Dam Replacement Project, the SFPUC agreed to construct new potable water distribution facilities for the Sunol Regional Wilderness Park (SRP), managed by the East Bay Regional Park District (EBRPD). The EBRPD owns and maintains a water system located at SRP Headquarters which previously supplied potable water to four park facilities, as well as drinking water fountains and picnic areas interspersed throughout the park. Currently, the water system serves non potable water for use by EBRPD employees only. Since the system stopped producing potable water due to supply and sanitary deficiencies, EBRPD has been supplying park visitors with bottled water trucked in by a contracted vendor. The project purpose is to provide a reliable water supply for potable use at the EBRPD facilities and to provide potable uses at the SRP.

10015108 Sneath Lane Gate/North San Andreas

The 2001 Peninsula Watershed Management Plan identified the need for a new trail connection between San Mateo County's Crystal Springs Regional Trail (North San Andreas) to Golden Gate National Recreation Area's (GGNRA) Sweeney Ridge property at the Sneath Lane Gate. The trail is a critical connection among existing regional trails at the north end of the Peninsula watershed, that will serve hikers, bikers and equestrians.

10015113 Southern Skyline Blvd Ridge Trail Extension

The Bay Area Ridge Trail project was started in 1987 by the Bay Area Ridge Trail Council to create an approximately 550-mile long continuous trail for hikers, mountain bicyclists, and equestrians along the ridgelines overlooking San Francisco Bay. The objective of the project is to provide access to the Peninsula watershed, to enhance educational opportunities, and to ensure watershed protection. South of Highway 92, this proposed extension project would construct a 6-mile-long trail on the Peninsula Watershed in San Mateo County between Highway 92 and the Golden Gate National Recreation Area's (GGNRA) Phleger Estate. The project consists of a 6' foot wide, all-weather surface trails; retaining structures to stabilize cut and/or fill slopes; drainage facilities; a 15,000-square-foot parking lot accommodating up to 14 cars; two pre-fabricated restrooms along the trail; site security features; and landscape restoration. North of Highway 92, the project includes construction of a trail segment adjacent to the Fifield Cahill Trail that is compliant with the Americans with Disabilities Act, a 16,000-square foot parking lot, and one pre-fabricated restroom. In addition, the project includes the following related construction: • Removal of 160

trees • 9.3 miles of wildlife friendly security fencing • Grading and drainage work • 2000 LF soldier pile retaining walls • Paving of two trailheads parking areas with educational signage • Protecting sensitive habitat • Traffic control • Site/vegetation restoration.

10030771 SA-1 Service Road/Ingoing Road

The SFPUC has identified landslide and erosion damage that have destabilized service roads (East Shore Service Road and West Shore Service Road) and adjacent areas in three locations on San Francisco Peninsula Watershed lands situated along the San Andreas Reservoir in San Mateo County. The project is to evaluate and repair the damage, and to implement long term solutions for SFPUC staff and contractors to continue to use the roads to access, operate, and maintain SFPUC facilities and watershed lands. Construction for these locations can be done through phases to accommodate budget cash flow.

Buildings and Grounds

10033555 Rollins Road Building Renovations (CUW27703)

The SFPUC purchased a property that was previously leased long term on Rollins Road in Burlingame, San Mateo County, in September 2017, securing ownership of an additional 10,000 square feet of office space for the SFPUC Water Enterprise (WE). A capital project was initiated in 2018 for tenant improvements. In June 2020, the project scope for the 1657 Rollins Road was decreased significantly, and the scope of the Millbrae Yard Lab & Shop Project was increased. The program for Rollins Road Building Renovation Project will be achieved at the Millbrae Yard by adding two additional floors to the laboratory building as part of its Phase 1 project. The expanded laboratory building will accommodate the Rollins Road building staff. As a result of the scope change, personnel at 1657 Rollins Road will relocate to Millbrae Yard campus following the completion of the Millbrae Yard Lab & Shops Project.

10034526 Millbrae Warehouse Settlement & Admin. Bldg. HVAC

This project will construct improvements for two buildings located at the Millbrae Yard facility, the Millbrae Warehouse and the Administration Building. The Millbrae Warehouse Settlement project will provide a long term repair for the displacement (settlement) of the slab between the loading dock and the offices. The slab settlement resulted from expansive clay layers located seven feet below the top of the existing concrete slab. For the Millbrae Administration Building HVAC Upgrades, this project will provide long term reliable and economical improvements to heating and cooling systems. Two separate construction contracts will be used for the Millbrae Warehouse Settlement repairs and the Administration Building HVAC Upgrades. Construction for the Millbrae Warehouse loading dock repair is forecasted to begin in 2021 whereas the Millbrae Administration Building HVAC Upgrades construction is forecasted to begin in 2022.

10015124 Sunol Long Term Improvements

The project includes redevelopment of the existing Sunol Yard and construction of a Watershed Center near the Sunol Water Temple. Most of the existing structures at the Sunol Yard date back to 1930 and were converted from the original purpose, residence and barn, to office and shop spaces. The structures contain lead-based paint, asbestos, bats, and bat guano, and did not meet current building, health, or safety codes. The project will demolish six existing dilapidated structures at the Sunol Yard and construct a LEED Gold administration building, shops, fuel station, backup generator system, truck wash station, paving and site restoration. Additional scope was requested for the Watershed Center that was not included as part of the construction contract. The scope is under review by Water Enterprise for consideration and budget. The scope includes backup generator to power the facility, 100 space parking lot, History terrace exhibit, picnic area restoration and fixtures, composing toilets, convert temporary construction areas to permanent areas for WSTD and NRD use and revisions to the interior exhibits. The scope of Center (Phase B) will consist of

the following: • Construction of a one-story LEED Gold facility that will include an interpretive display exhibit area, a freshwater stream profile aquarium, history display alcoves, a watershed discovery lab classroom, a community multi-purpose room, restrooms, an entry plaza, a reception area, patios, and administrative offices. • Construction of a 2.5-acre discovery trail area with native plant landscaping, irrigation, meandering trails, seating areas and water and landscape features. • Site restoration of the Temple area forecourt. • Construction of new stairs and ramps to the picnic area. • Installation of underground utilities. • Site restoration and paving.

10015128 Millbrae Yard Laboratory and Shop Improvements

SFPUC has determined that the existing Millbrae Administration Building must remain operational following a major earthquake, and therefore needs to be retrofitted or replaced to meet essential facility requirements. SFPUC also wants to expand the existing Millbrae Administration Building to merge and house the Water Enterprise staff and equipment from the Rollins Road Facility. This project is necessary to provide Water Enterprise personnel a long term and sustainable campus, and allow the consolidation of work groups for increased staff efficiency. This project will also alleviate shortage of program space, increase efficiency of operations, improve employee working environment with improved heating, ventilation, and air conditioning, improve employee health and safety, and enhance site and building security. A recent planning study has identified several alternatives to meet the project goals. The selected alternative for the Millbrae Yard campus improvements will be implemented in three phases. Phase 1 includes a new laboratory office and new south shop building to alleviate Water Enterprise undersized and outdated workspaces and desire to relocate mission-critical functions to code-compliant structures. This project will provide additional space in the laboratory building by constructing two additional floors on top of it to accommodate the relocation of all personnel from Rollins Road Facility. Phase 2 includes demolition of the existing Administration Building and construction of a new consolidated Administration Building adjacent to the new laboratory building to accommodate other Water Enterprise staff. Phase 3 includes new covered storage for materials and equipment. Only the scope of work for Phase 1 will be implemented under this project to meet near-term needs, minimize disruptions to operations, and allow gradual buildout of the master plan to stay within the 10-year CIP budget. The Phase 1 scope includes the following: • Construct a new 50,000 square foot 3-story laboratory building • Construction a new 12,800 square foot shop building • Renovate an existing 7,440 square foot warehouse • Perform site improvements such as driveways, hardscape, landscape, and parking (approximately 400 spaces).

APPENDIX A. PROJECT DESCRIPTION

WATER LOCAL

Water Transmission

10033816 Potable Emergency Firefighting Water System

This project provides funding for the design and construction of about 2 to 3 miles of large diameter earthquake resistant pipeline to improve the fire water and potable supply reliability in the western area of San Francisco, particularly in the Sunset and Richmond Districts. This project is part of a larger effort to construct approximately 14 miles of the Potable Emergency Firefighting Water System (PEFWS), which also includes two planned pump stations. Current funding will fund the aforementioned 2 to 3 miles of pipeline and design work for a Lake Merced Pump Station. The pipeline will be designed as a potable AWSS pipeline, meaning it will convey low pressure potable water with connections to the distribution system during normal operations but can be isolated with motorized valves and operate under high pressure for firefighting after a major seismic event or emergency conditions by activating associated pumps. This funding will provide planning and design through FY 22-23 with construction funding in FY24 and 25. Additional funding will be provided by existing Earthquake Safety & Emergency Response (ESER) general obligation bond funds, with additional funding possibly approved in the March 2020 ESER referendum. The total Local Water funding commitment to this project is \$55M with \$12M carryover from FY 18-19 and FY19-20 budgets.

10033818 Town of Sunol Pipeline

Since 2000 the SFPUC has replaced the majority of the Town of Sunol pipeline system through the Town of Sunol Fire Suppression project, except for two segments. This project will complete the replacement of the last two segments of the system, by replacing sections of the pipeline that crosses the Arroyo de Laguna Creek (Creek Crossing) and under Highway 680. The upstream section of pipeline that feeds both the potable line and fire suppression line to the Town of Sunol is exposed under the creek and in danger of failing under Highway 680. Pipeline failure at either location has significant consequences, since all fire and potable water in the Town of Sunol is dependent on the rehabilitation of this 12" line. This project will reduce maintenance from pipe breaks and have less main flushing which may lower impact on operating expenses. This project is broken up into two portions and the scope of work will include the following: Creek Crossing: •Replace approximately 550 feet of 12" diameter pipeline crossing Arroyo de Laguna Creek with 12" diameter Ductile Iron Pipe (DIP) class 53 •Open cut trench across the creek •New tie in points with gate valves •Creek restoration and tree removal in pipeline alignment Highway 680 Crossing: •MOU agreement with Alameda County Transportation Commission (ACTC) to replace existing 12" diameter Town of Sunol pipelines under Highway 680 for \$1.3M.

19063 Local Water Conveyance/Distribution System

This long-term program funds management of linear assets in the potable water distribution system between transmission or storage and final customer service connection. 1. Main Replacement Program: replaces and renews feeder and distribution mains for the 1,230 miles of pipe distribution system. Improvements include replacement, rehabilitation, relining, and cathodic protection of all pipe size categories to extend or renew pipeline useful life. Coordination with construction projects by other City agencies, especially SFPUC Sewer and DPW Paving, is emphasized to optimize efficiencies and minimize customer disruptions. Starting in FY21-22, a new L-Taraval Transit Project has been created to provide separate funding for the main replacement project along this major transit corridor, where street improvement projects by other agencies (CalTrans, SFMTA, SFCTA, DPW) and are more expensive to implement due to their complexity, traffic and transit impacts, and multi-agency coordination. The L-

Taraval Project will provide separate project funding for the 4 miles of main replacement at a cost of \$6.0M per mile. Additionally, in FY21-22, a new Better Market Street Project has been created to provide separate funding for the water main replacement along the Market Street Corridor to be constructed over a period of 7 years with the assumption of 0.5 miles per year. The proposed budget will include the following: 1) replacement of distribution pipelines at \$4.5M per mile; 2) replacement of 1 mile with seismically reliable pipelines at \$6.0M per mile; and 3) Pipe relining at \$3M per mile. FY20 budget will be allocated from existing budget balance.

Local Water Supply

10015239 Lake Merced Water Level Restoration

The project consists of the following subprojects. (1) The City of Daly City is proposing and working in coordination with the SFPUC to implement the Vista Grande Drainage Basin Improvements project to address storm related flooding in the Vista Grande Watershed Drainage Basin while providing the benefit of restoring connection to the natural watershed of Lake Merced, (2) The SFPUC is evaluating diversion of highly treated recycled water from the new Westside Recycled Water facility into Lake Merced to increase ad stabilize lake levels.

10015240 San Francisco Groundwater Supply

This project consists of two phases, which combined will provide an annual average of 4 mgd of groundwater to San Francisco's municipal water supply, and improvements at the existing San Francisco Zoo Well No. 5. Phase 1 is divided in two separate contracts, which are Contracts A & B. Contract A work for building four new groundwater well stations in the western part of San Francisco is currently in the final construction phase. Contract B work for installing buried piping to connect three of these well stations to the Sunset Reservoir was completed and accepted on December 21, 2015. Groundwater from the fourth well station was piped to the nearby Lake Merced Pump Station, where it was distributed to both the Sunset Reservoir and Sutro Reservoir. Phase 2 has Contract C work for installing buried piping and converting two existing irrigation well facilities in Golden Gate Park to groundwater supply wells is currently in the final construction phase, and would be implemented after completion of the CUW30201, San Francisco Westside Recycled Water Project. Improvements at the existing San Francisco Zoo Well No. 5 were completed and accepted on February 15, 2007.

10015242 San Francisco Westside Recycled Water

This project includes all facilities to produce and deliver about 2 mgd of recycled water for irrigation use in the western end of San Francisco. The project includes a new recycled water treatment facility consisting of membrane filtration, reverse osmosis, and ultraviolet light disinfection; a 1.1 million gallon storage reservoir; distribution pumping facilities; and 5 to 6 miles of new pipelines.

Local Tanks/Reservoir Improvements

10015223 College Hill Reservoir Outlet

This project provides funding for the design and construction of the College Hill Reservoir Outlet Structure and Pipeline Upgrade Project to address seismic, water quality, electrical, structural, and other deficiencies. This project includes installation of a new control valve vault; replacement of reservoir inlet and outlet piping; replacement of reservoir transmission pipelines up to Cortland Avenue; reservoir roof replacement; and miscellaneous piping, security, site access, electrical, instrumentation, and water quality improvements. This project is currently in final design phase with a 24-month construction duration starting in 2020. The estimated budget is \$18 million with \$14M in funding provided for FY1920 and additional \$3M provided for FY2021 and \$1M FY2021 for roof replacement.

Pump Stations

10015231 Harding Park PS

This project funds long term improvements to the Harding Park Pump Station to increase reliability and correct conditions that have led to the premature corrosion and failure of critical components. The current design places the pumping facility on top of the recycled water reservoir leading to high humidity levels within the facility. This project will seal the reservoir from the pump room, improve the HVAC system for humidity control, and relocate critical electrical panel and components out of the pump room. The project will also modify the current electrical feed to allow for the safe maintenance of the water pump electrical components while leaving the buildings lighting and auxiliary loads powered.

Buildings and Grounds

10037249 New CDD Headquarters

The City Distribution Division (CDD) Headquarters, currently located at 1990 Newcomb Avenue, San Francisco, was constructed in 1962. The majority of CDD's staff are located at Newcomb (approx. 260 people). Existing facilities include administrative offices, warehouse, shops, materials and equipment storage and vehicle fleet. CDD oversees the retail water distribution system with the City and County of San Francisco, responsible for the physical infrastructure of San Francisco's potable, auxiliary water system, groundwater, and recycled water systems. CDD's responsibilities include 24/7 emergency response to water main breaks and two-alarm or larger fires in addition to day-to-day operations and maintenance of over 1,250 miles of water main, 12 reservoirs, 9 pump stations, 7 hydro pneumatic stations, 6 tanks, the water meter program serving over 176,000 customers, and maintaining CDD's physical plant, equipment and vehicles and over 1,100 acres of grounds throughout the City.

Emergency Firefighting Water System

EFWS-PL EFWS PL - EFWS Pipelines


The Emergency Firefighting Water System(EFWS) includes several methods of delivering water to suppress fires during emergency situations. EFWS is vital for protecting against the loss of life, homes, and businesses from fire following an earthquake and non-earthquake multiple-alarm fires. One EFWS component is a high-pressure fire-suppression water system, formerly known as Auxiliary Water Supply System (AWSS), which was originally built in the decade following the catastrophic 1906 San Francisco earthquake. It consists of a resilient 135-mile high-pressure pipeline network, a high elevation reservoir, two large capacity tanks, two high-pressure seawater pumping stations, and manifolds that allow fireboats to inject Bay water into the City's pipelines. The Potable Emergency Firefighting Water System (PEFWS) will bring a seismically resilient high-pressure firefighting water system to the western neighborhoods of San Francisco, while also creating a seismically resilient pipeline that supplies drinking water to the west side during non fire situations. The proposed overall project will install over 14 miles of seismically resilient pipelines in multiple phases as funding is provided. The system will be capable of providing water to the SFFD firefighters at the high pressure needed to combat large fires after a seismic event. The proposed pipelines will be fed by pump stations delivering 30,000 gallons per minute with services to the Richmond and Sunset Districts. Fireboat manifolds allow fire boats to pump seawater from the bay into the EFWS. Existing fireboat manifolds at Fort Mason and Pier 33 ½ are located on piers of unknown condition and are likely susceptible to seismically induced failures. Rehabilitation of manifolds and connector pipelines is required at Fort Mason and Pier 33 ½ to provide adequate access for firefighters.

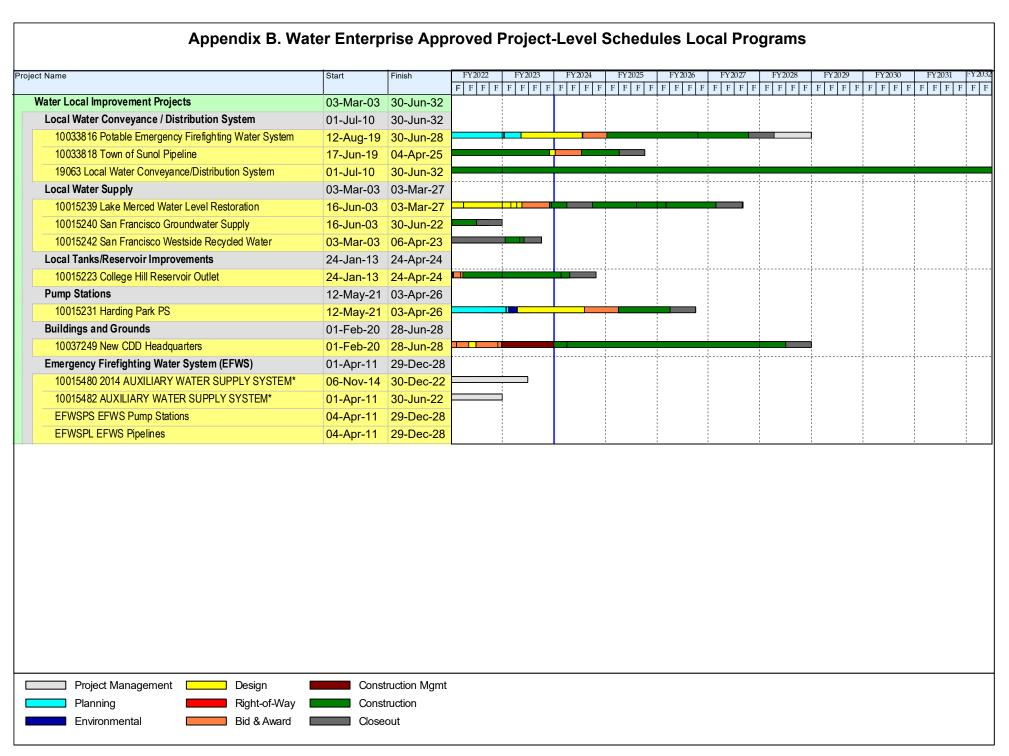
EFWS-PS EFWS PS - EFWS Pump Station

The Emergency Firefighting Water System (EFWS) includes several methods of delivering water to

suppress fires during emergency situations. EFWS is vital for protecting against the loss of life, homes, and businesses from fire following an earthquake and non-earthquake multiple-alarm fires. One EFWS component is a high-pressure fire-suppression water system, formerly known as Auxiliary Water Supply System (AWSS), which was originally built in the decade following the catastrophic 1906 San Francisco earthquake. It consists of a resilient 135-mile high-pressure pipeline network, a high elevation reservoir, two large capacity tanks, two high-pressure seawater pumping stations, and manifolds that allow fireboats to inject Bay water into the City's pipelines.

The Potable Emergency Firefighting Water System (PEFWS) will bring a seismically resilient high-pressure firefighting water system to the western neighborhoods of San Francisco, while also creating a seismically resilient pipeline that can supply drinking water to the west side during non-fire situations. The proposed overall project will install over 14 miles of seismically resilient pipelines in multiple phases as funding is provided. The system will be capable of providing water to the SFFD firefighters at the high pressure needed to combat large fires after a seismic event. The proposed pipelines will be fed by pump stations delivering 30,000 gallons per minute with services to the Richmond and Sunset Districts.





Appendices

APPENDIX C. LIST OF ACRONYMS

AWSS Auxiliary Water Supply System SCADA

BDPL Bay Division Pipeline

BDPL 1 - 4 Bay Division Pipeline Numbers 1 - 4

CalTrans California Department of

Transportation

CATEX Categorical Exemption

CDD City Distribution Division

CEQA California Environmental Quality Act
CER Conceptual Engineering Report

CIP Capital Improvement Program
CM Construction Management
CM/GC Construction Manager/General

Construction Manager/G

CSPL2 Crystal Springs Pipeline Number 2

DIP Ductile Iron Pipe

DSOD Division of Safety of Dams (State of

California)

EBRPD East Bay Regional Park District

EFWS Emergency Firefighting Water System

EIR Environmental Impact Report

ESER Earthquake Safety and Emergency

Response

FY Fiscal Year

GGNRA Golden Gate National Recreation

Area

HTWTP Harry Tracy Water Treatment Plant

HVAC Heating, Ventilation, and Air

Conditionina

JOC Job Order Contract

LEED Leadership in Energy and

Environmental Design

MCC Motor Control Centers
MGD Million Gallons per Day

MND Mitigated Negative DeclarationMOU Memorandum of UnderstandingNEPA National Environmental Policy Act

NRD Natural Resources Division

NTP Notice to Proceed

PEFWS Potable Emergency Firefighting

Water System

PS Pump Station

PUC Public Utilities Commission

RFP Request for Proposal

ROW Right-of-Way

SAPL1 San Antonio Pipeline Number 1SAPL2 San Antonio Pipeline Number 2SAPS San Antonio Pump Station

SCADA Supervisory Control and Data

Acquisition

SF San Francisco

SFPUC San Francisco Public Utilities

Commission

SFPW San Francisco Public Works (formerly

SFDPW)

SVWTP Sunol Valley Water Treatment Plant

T&O Taste and Odor
TBD To be determined
WE Water Enterprise

WECIP Water Enterprise Capital

Improvement Program

WSIP Water System Improvement ProgramWSTD Water Supply and Treatment Division

This page is intentionally left blank